

The new Titan[™] crane body is engineered for the way you work, with enhanced safety features, improved functionality, and an intuitive design to help you get the job done safer, faster, and more productively than ever.

The Titan features a truck-load of improvements that are second to none in the industry—from flush-mounted LED stop, tail and turn lights, to larger grab handles and highly visible lights on the bumper. What's more, the new interlocked channel design is even lighter and stronger, giving you additional payload.

The features you've asked for.
The quality and performance you've come to expect.

The new Titan. Engineered for the way you work.



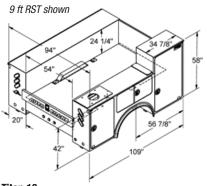
Engineered First.
Engineered to Last.

Ten Titan™ Advantages



- Patented one-piece 10ga side-pack increases strength and durability
- 2 Interlocking frame reduces weight while increasing rigidity
- 3 Integrated crane box transfers load directly to outriggers reducing stress on the chassis
- Radius corners distribute stress from loading for maximum body life
- 6 Internal stainless steel hinges reduce potential corrosion points
- O Deep T-handles mounted flush to the door prevent catching or snagging
- Extra-large grab handles for safe access even with gloved hands
- **13** Workbench bumper with large integrated step for maximum safety
- Double-panel "slammable tailgate" for quick access from the ground
- Tlush-mount LED Stop-Tail-Turn lights for improved safety and visibility

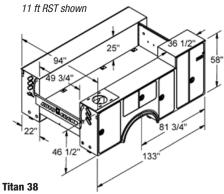
Chassis - Body - Crane Application															
Make	Model	Body	2003	3203 H 3203 EH	4004 EH	5005 EH	6006 ЕН	9-ЭН	HC-7	HC-8	8406Н	HC-9	HC-10	HC-12	HC-14
Ford	F250	n/a	Х	Х											
	F350	Titan 16	Х	Х	Χ										
	F450	Titan 38	Х	Х	Χ	Х	Х	Х	Χ	Х					
	F550	Titan 38	Х	Х	Х	Х	Х	Х	Х	Х					
	F650	Titan 50				Х	Х	Х	Х	Х	Х				
		Titan 60										Х	Х		
	F750	Titan 60										Х	Х		
		Titan 70												Х	Х
Dodge	Ram 2500	n/a	Х	Х											
	Ram 3500	Titan 16	Х	Х	Х										
	Ram 4500	Titan 38	Х	Х	Х	Х	Х	Χ	Х	Х					
	Ram 5500	Titan 38	Х	Х	Χ	Х	Х	Χ	Χ	Х					
International	Terra Star	Titan 38	Х	Х	Х	Х	Х	Χ	Х	Х					
	Dura Star 4100	Titan 38	Х	Х	Х	Х	Х	Χ	Χ	Х					
	Dura Star	Titan 50				Х	Х	Χ	Х	Х	Х				
		Titan 60										Х	Х		
		Titan 70												Χ	Х
Kenworth	T170	Titan 38	Х	Х	Х	Х	Х	Х	Х	Х					
	T270	Titan 50				Х	Х	Х	Х	Χ	Х				
		Titan 60										X	Х		
	T370	Titan 70												Х	Х
Freightliner	M2-106	Titan 38	Х	Х	Х	Х	Х	Х	Х	Х					
		Titan 50				Х	Х	Х	Х	Х	Х				
		Titan 60										Х	Х		
		Titan 70												Χ	Х
		Titan 70												Х	Х
Peterbilt	330-335	Titan 70												Х	Х
	340-389	Titan 70												Χ	Х
Titan 16 Titan 38 Crane Titan 50		Х	Х	Χ											
			Х	Х	Х	Х	Х	Х	Х	Х					
						Х	Х	X	Χ	X	Х				
		Titan 60										X	Х		
		Titan 70												X	X



Titan 16

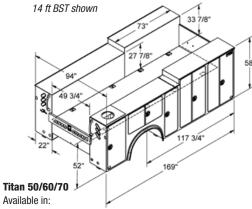
Available in:

- 9 ft and 11 ft body lengths
- Left Side Tall, Both Sides Tall, Both Sides Standard
- Right Side Crane and Left Side Crane



Available in:

- 9 ft and 11 ft body lengths
- Left Side Tall, Both Sides Tall, Both Sides Standard
- Right Side Crane and Left Side Crane



- 11 ft and 14 ft body lengths
- 52 in & 58 in tall side-packs (11 ft bodies)
- Both Sides Tall (14 ft bodies)
- Right Side Crane and Left Side Crane

TITAN CODE KEY

RSC = Right Side Crane

LSC = Left Side Crane

STD = Standard Tall

RST = Right Side Tall

LST = Left Side Tall BST = Both Sides Tall

(extra tall front compartment) FLT = Full Length Tall

(all sidepack compartments standard)

(extra tall front compartment) (extra tall front compartment)

(58" tall sidepacks)

CA = Cab to Axle Length 60CA fits 9ft body lengths 84CA fits 11ft body lengths 120CA fits 14ft body lengths Other sizes available as custom