

TRANSIT & TRANSIT CONNECT PRODUCT CATALOG



ENGINEERED AND MANUFACTURED IN MICHIGAN, BY AMERICANS.

Our goal is to make work safer and more efficient for vehicle operators.

We do this through customized upfits and ergonomic products that reduce inefficiencies and risk of injury.

Built for hard workers, our products are specifically designed to stand the test of time, in all climates, to provide reliable functionality for the life of the vehicle. At only less than 1% quality claims annually, we take pride in providing you the best American-Made products on the market backed by our 3-year/36,000 mile warranty.



FORD UPFIT INCENTIVES:

\$250 TRANSIT \$250 TRANSIT CONNECT



Need some help?

Contact your local distributor!

ZONE 1 PARTITION

• Choose between a Steel, Wire or Composite for the Transit and Transit Connect.

ZONES 2, 3, 4 CURBSIDE & STREETSIDE

- Use layout diagrams to determine the amount of space available.
- Choose from a variety of shelving units and modules that will best organize the tools and equipment you need to carry.
- Or, choose a Work Ready Upfit, complete with a trade specific, pre-designed interior and custom graphics package.

ZONE 5 ROOF

- What do you need to carry?
- Choose from Drop Down, Grip-Lock, and Utility racks.
- Add rack accessories including step ladder kits, ratchet straps, conduit carriers and more.

ZONE 6 VEHICLE GRAPHICS

- Stand out in the crowd!
- Vehicle graphics are the most cost effective form of advertising!

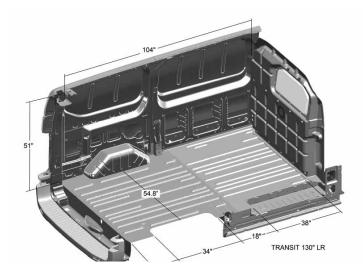
ADDITIONAL STORAGE

- Determine the space needed for specialty equipment.
- Add accessories to shelving and partition
- Hooks, drawers, files, screens, and more.



Plan Your Van

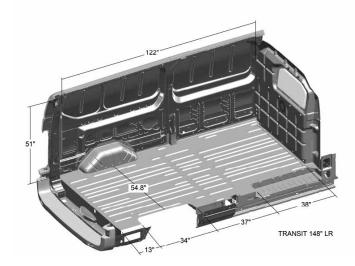
Transit Low Roof 130" WB



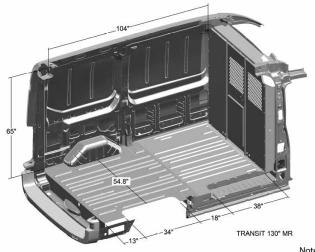
Notes

-			
-			_
_			

Transit Low Roof 148" WB



Transit Mid Roof 130" WB



Note: Dimensions for reference only. Measure your van or contact your distributor for your exact needs.

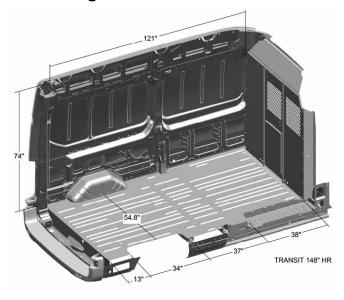
All illustrations, photos and specifications in this publication are based on the latest product information available at the time of content approval.

The right is reserved to make changes at any time, without notice, in materials, specifications and models, and also to discontinue models.

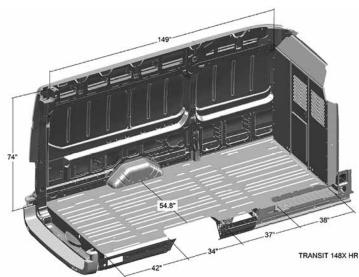
Transit Mid Roof 148" WB

Notes

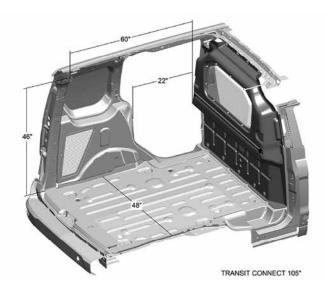
Transit High Roof 148" WB



Transit High Roof 148" Extended WB

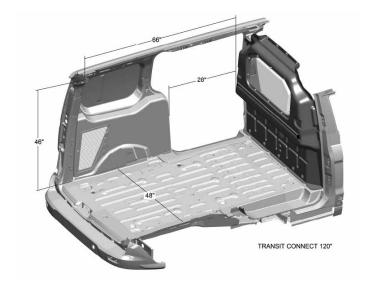


Transit Connect 105" WB



Notes

Transit Connect 120" WB



Note: Dimensions for reference only. Measure your van or contact your distributor for your exact needs.

All illustrations, photos and specifications in this publication are based on the latest product information available at the time of content approval.

 $The \ right is \ reserved \ to \ make \ changes \ at \ any \ time, \ without \ notice, in \ materials, \ specifications \ and \ models, \ and \ also \ to \ discontinue \ models.$

Transit

FOR A MORE COMFORTABLE MOBILE OFFICE

Your mobile office is now more comfortable with an Adrian Steel composite partition. Sound deadening reduces driver distractions. Climate control reduces vehicle idle time for warm up and cool down. Generous leg room for less stress behind the wheel. The integrated steel frame provides the same level of performance that you are accustomed to from Adrian Steel.



- Available with or without a clear poly rear-view window.
- Add hooks along the integrated AD rail.
- Features a mounting location by the door for a fire extinguisher (not included.)

Low Roof

PARFTL2 - Composite Partition w/ Visibility **PARFTL2-NW** - Composite Partition **UH50RM1** - Accessory Hooks

Mid Roof

PARFTM2 Composite Partition w/ Visibility **PARFTM2-NW** Composite Partition **UH50RM1** - Accessory Hooks

High Roof

PARFTH2 Composite Partition w/ Visibility PARFTH2-NW Composite Partition UH50RM1 - Accessory Hooks

Organize – Partitions are great location to hang your cargo. Easily add safety items like fire extinguishers and first aid kits, or hooks to hang your extension cords or hoses. Additional accessory kits are available to customize your Adrian Steel composite partition even more.

Leg Room – Full seat travel and a comfortable recline angle makes the composite partition our most comfortable line of partitions we sell.

Sound Deadening

Reduce the harshness of the cargo noise entering the cab area. This reduces driver distractions and makes for a quieter environment to communicate when driving.

Climate Control

Quickly cool down or heat up the cab area of the cargo van, reduce idle time doing so and save fuel!





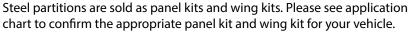


Transit

STEEL S-M-C PARTITION FOR MEDIUM & HIGH ROOF TRANSIT







MODEL	DESCRIPTION
LOW ROOF FIXED	CENTER PANEL
S1M1C1FSV	Solid panels
S1M2C2FSV	Center and Curb panels perforated
LOW ROOF HINGE	D CENTER PANEL "DOOR"
S1M1HC2FSV	Solid panels
S1M2HC2FSV	Center and Curb panels perforated
MED/HIGH ROOF	FIXED CENTER PANEL
S1M1C1PM	Solid panels
S1M2C2PM	Center and Curb panels perforated
MED/HIGH ROOF	HINGED CENTER PANEL "DOOR"
S1M1HC2PM	Solid panels
S1M2HC2PM	Center and Curb panels perforated
PARTITION WING K	ITS
WKC1FDTS2	Steel Partition Mounting Kit - Low Roof
WKC1FDTM2	Steel Partition Mounting Kit - Mid Roof
WKC1FDTH2	Steel Partition Mounting Kit - High Roof



S1 - SolidMounts behind driver seat.



M1 - Solid M2 - Perforated Center panel. Also available as a hinged door.



C1 - Solid Mounts behind passenger seat.

SLIDING DOOR PARTITION FOR MEDIUM & HIGH ROOF TRANSIT









PART NUMBER:	VEHICLE
SPARFTM2	Transit Mid Roof
SPARFTH2	Transit High Roof

Boost Efficiency

If you access your cargo area frequently during your workday, the sliding door partition can cut the number of trips you take in and out of your vehicle in half, saving you time and energy.

Reduced Driver Fatigue

By reducing the number of trips needed to get in and out of the vehicle by half, the driver will save energy by not having to climb in and out of the vehicle all of those extra times.

Driver Protection

Barrier that separates the cargo area from cab area and helps protect the occupants in the cab from shifting cargo when the vehicle is in operation.

Theft Protection

With an optional locking handle, you can sleep better at night knowing the tools, consumables and/or packages in the back of your vehicle are secure.

Maximum Cargo Space

Enjoy the ability to access your cargo area quickly without losing valuable cargo space. The sliding door operates on the cab-side of the vehicle giving you full use of the space in the back of your van.







TA1 4-Hook Bar $2'' \times 12''$ bar mounts to partition or shelving. Four welded hooks with 2'' hanger opening.

PDK1 Steel Partition Door Kit converts M-Series fixed center panel into hinged door with keyed slam latch. Includes two 6" hinges, bulb seal and a slam latch that reduce vibration noise. (Not available for the Transit Connect)





PA9 First Aid Tray secures first aid box. Measures: 11"W, 4-1/2"H, 3-1/8"D

PA7 Reflector Kit w/ Bracket Includes reflector kit with metal pocket holder, I.C.C. approved.

PA8 Fire Extinguisher is a rechargeable, 2-1/2 lb. dry chemical extinguisher. Stops Class A, B and C fires. Complete with charge gauge and mounting bracket.





PA10 File Holder Organizes paperwork. Measures: 12"W, 7"H, 5"D.

TH30 or **TH50 Tank Holder** holds 30lb. or 50lb. tank to partition or other vertical surface.

Partition Climate Control Kit (not shown) install over the perforations of the partition to help with climate control in the cab. Low roof: **PA5-1**: S panel, **PA5-2**: M panel, **PA5-6**: C panel Med & High roof: **PA5-SPR**: S or M or C panels.

Partitions

COMPOSITE PARTITION FOR TRANSIT CONNECT

Your Transit Connect mobile office is now more comfortable with an Adrian Steel composite partition. Sound deadening reduces driver distractions. Climate control reduces vehicle idle time for warm up and cool down. Generous leg room for less stress behind the wheel. The integrated steel frame provides the same level of performance that you are accustomed to from

Adrian Steel.

PARTC - Composite Partition w/ Visibility

UH50RM1 - Accessory Hooks

PARTC-NW - Composite Partition

- Better Climate Control (than perforated partitions.)
- Reduces noise from the cargo area.
- Available with or without a clear poly rear-view window.
- Add hooks along the integrated AD rail.
- Mounting location by the door for a fire extinguisher (not included.)

Transit Connect



Transit Connect

STEEL PARTITION W/ VISIBILITY

The **P2TCS14** features all steel panels that safeguard the cab area against moving and shifting cargo. The recessed design allows for maximum adjust-ability of the front seats and provides storage space for a 6 foot step ladder in the back of the LWB Transit Connect. The perforated window allows for visibility of your cargo area and rear windows while the solid steel construction provides better climate control and sound deadening. The steel header and full perimeter wings provide optimal security. Fits 2014 and newer Transit Connect.

PA5-TC14 - Climate Control Panel Kit





WIRE PARTITION

The **P2TCFW14** provides maximum visibility while safeguarding your van cab area against moving and shifting cargo. The recessed design allows for maximum adjust-ability of the front seats and provides storage space for a 6 foot step ladder in the back of the LWB Transit Connect. The **P2TCFW14** is lightweight and economical without sacrificing safety and security. Fits 2014 and newer Transit Connect.





ADJUSTABLE SERIES (AD)


Available for Transit Low, Mid, High Roof & Transit Connect

Tools, equipment and cargo come in all shapes and sizes. Until now, there hasn't been a shelving unit that is truly adjustable. The ADseries can be adjusted with a screwdriver in a matter of minutes. Simply remove the front shelf bolts and move the shelf where you need it.

All Shelves: Lip up 100 lbs or Lip Down 200 lbs. capacity each when evenly distributed.







TRULY ADJUSTABLE SHELVES

All you need is a Phillips head screwdriver! The unique shelf design features rear shelf studs that lock the shelves in place and speed nut clips that allow you to attach bolt on easily! Simply remove two bolts from the speed nut clips at the front lip of the shelf, tilt the shelf upwards to disengage the rear studs, move the shelf to your desired location, insert the rear shelf studs, reattach the bolts and you're done!





ADD ACCESSORIES

Businesses change over time and your van interior should be able to change with your needs. Plug and Play shelves have prepunched holes that allow adding storage solutions easily! ADseries dividers simply snap in place, drawer units and door kits simply bolt into place. Many Adrian Steel accessories can be added to the ADseries shelving with the rail adapter kits and end panel brackets.

MODEL	SIZE	DESCRIPTION
AD32FP	32"W x 46"H x 14"D	fits low roof Transit
AD44FP	44"W x 46"H x 14"D	fits low roof Transit
AD50FP	50"W x 46"H x 14"D	fits low roof Transit
AD1226TC14	26"W x 44"H x 12"D	fits 14-on Transit Connect
AD1426TC14	26"W x 44"H x 14"D	fits 14-on Transit Connect
AD1232TC14	32"W x 44"H x 12"D	fits 14-on Transit Connect
AD1432TC14	32"W x 44"H x 14"D	fits 14-on Transit Connect
RK130FTS	130" WB Rail Kit,	Mounting Rail Kit
RK148FTS	148" WB Rail Kit	Mounting Rail Kit
RK130FTM	130" WB Rail Kit	Mounting Rail Kit
RK148FTM	148" WB Rail Kit	Mounting Rail Kit
RK148FTHE	148" WB Rail Kit	Mounting Rail Kit
RKTC14	Mounting Rail Kit	fits 14-on Tr. Connect SWB, LWB
RKDTC14	Mounting Rail Kit	fits 14-on Tr. Connect LWB

Note: Rails are not included with the shelf units. Rail kits must be ordered separately.

Note: Shelves have the following weight ratings:

- Shelves positioned with the shelf lip facing up have a rating of 100 lbs. per shelf evenly distributed.
- Shelves positioned with the shelf lip facing down have a rating of 200 lbs. per shelf evenly distributed.


MODEL	SIZE/DESCRIPTION
DV14C1	Shelf Divider
DV14C8	14" Shelf Dividers
DV12AD	Shelf Divider
DV14	Shelf Divider
DK26TC	Door Kit
DK32TC	Door Kit
DK3010	Door Kit
DK4208	Door Kit w/ Open Back
DK4210	Door Kit w/ Open Back
DK4810	Door Kit
BRK14EPS	End Panel Mounting Bracket
RKA1	Rail Kit Adapter/See list at right
RKA3	Rail Kit Adapter3/See list at right
RKA4	Rail Kit Adapter4/See list at right
RKAWTR	Welded Tank Rack Rail Adapter
RKA919	Drawer Riser Kit
35325-G	32" Long Shelf
35327-G	44" Long Shelf
35328-G	50" Long Shelf

RKA3 – Rail Adapter Kit3 Use with: #1, #12, #2, #8, DC Units, 17A, TA19, TA5

RKA4 – Rail Adapter Kit4 Use with: CL1446R, #40, KD Shelving Units, #33W, JD Shelving

BRK14EPS – End Panel Mounting Bracket Use with: 17A, CB5, 43, TA19, WRH5, UH10/50, PA9, PA8, ACT3/4, PA7, TH30, TH50, TA5









HYBRID ADJUSTABLE SERIES (HAD)

Available for Transit Mid, High Roof

The HAD shelving units feature two ADseries adjustable shelves in the center of the shelf unit, and standard bolt-in shelves on the top and bottom. The center two shelves feature a 2" lip and can easily be adjusted up or down in one-inch increments with merely a screwdriver.

1" Lip Top Shelf: 75 lbs. capacity. **Middle "AD" Shelves:** Lip up 100 lbs or Lip Down 200 lbs. capacity each when evenly distributed.

 MODEL
 OVERALL SIZ

 HAD3259
 32"x 59"x 14"

MODEL	OVERALL SIZE
HAD3259	32" x 59" x 14"
HAD4459	44" x 59" x 14"
HAD5059	50" x 59" x 14"

HEAVY DUTY SERIES (HD)

Available for Transit Mid, High Roof

The HD shelving units feature adjustable shelves with bolts in the front and the rear of the shelving unit. They have two 4" lip shelves that are ideal for keeping your cargo contained and off the floor. The top of the unit has a 2" shelf lip that is perfect for containing smaller, lighter items.

1" Lip Top Shelf: 75 lbs. capacity

4" Lip Shelves: 220 lbs. capacity each when evenly distributed.

MODEL	OVERALL SIZE
HD4459	44" x 59" x 14"
HD5059	50" x 59" x 14"

JUMBO DEEP SERIES (JD)

Available for Transit Low

The JD Series is our deepest shelf unit available. They have reinforced shelf bottoms for added strength and 4" high shelf fronts to contain your items.

1" Lip Top Shelf (when applicable): 75 lbs. capacity.

4" Lip Shelves: 290 lbs. capacity each when evenly distributed.

MODEL	OVERALL SIZE
JD42FP	42"W x 46"H x 18"D
JD52FP	52"W x 46"H x 18"D
JD48FP	48"W x 48"H x 24"D
JD60FP	60"W x 48"H x 24"D

WELDED SERIES

Available for Full-Size & Compact Vans

The 44 Series Welded Shelving feature welded shelves, back panels and end panels.

All Shelves: 125 lbs. evenly distributed.

MODEL	OVERALL SIZE
4432	32"W x 14"D x 46"H
4442	42"W x 14"D x 46"H
4450	50"W x 14"D x 46"H
ACCESSORIES	
DV44U1	Top Shelf Divider (single)
DV44U4	Top Shelf Divider Kit (4 pack)
DV44U	Top Shelf Divider Kit (8 pack)
DV44L1	Lower Shelf Divider (single)
DV44L4	Lower Shelf Divider Kit (4 pack)
DK532	Door Kit w/ Back Panel
DK544	Door Kit
DK550	Door Kit
28	Parts Bin

Transit Low Roof







16" DEEP SHELVING

Available for Transit Low, Mid, High Roof

We took our Heavy-Duty Series of shelving to the next level with our 16" Deep Shelving. Enjoy more storage capacity without sacrificing aisle space with the increased shelf depth and contoured end panel design. You can safely contain wire and cable boxes, commercial storage cases, job-site consumables, and more.

12"(LR) or 13"(MR-HR) Top Shelf: 75 lbs.

Mid/Bottom Shelves: 125 lbs. when evenly distributed.

SOLID END PANELS		
Ford Transit Low Roof		
HD-1632TL	32"W x 50"H x 16"D	
HD-1640TL	40"W x 50"H x 16"D	
HD-1644TL	44"W x 50"H x 16"D	
HD-1650TL	50"W x 50"H x 16"D	
HD-1660TL	60"W x 50"H x 16"D	
Transit Mid &	High Roof	
HD-1632HR	32"W x 63"H x 16"D	
HD-1640HR	40"W x 63"H x 16"D	
HD-1644HR	44"W x 63"H x 16"D	
HD-1650HR	50"W x 63"H x 16"D	
HD-1660HR	60"W x 63"H x 16"D	

	CONDUIT CUTOUT END PANELS		
	Ford Transit Low Roof		
	HD-1632TLC	32"W x 50"H x 16"D	
	HD-1640TLC	40"W x 50"H x 16"D	
	HD-1644TLC	44"W x 50"H x 16"D	
	HD-1650TLC	50"W x 50"H x 16"D	
	HD-1660TLC	60"W x 50"H x 16"D	
Transit Mid & High Roof		High Roof	
	HD-1632HR	32"W x 63"H x 16"D	
	HD-1640HR	40"W x 63"H x 16"D	
	HD-1644HR	44"W x 63"H x 16"D	
	HD-1650HR	50"W x 63"H x 16"D	

60"W x 63"H x 16"D

HD-1660HR

Accessorie	S	
PT32	32" Wheel-well Pipe Tray	32"W x 4"H x 8"D
PT40	40" Wheel-well Pipe Tray	40"W x 4"H x 8"D
PT44	44" Wheel-well Pipe Tray	44"W x 4"H x 8"D
PT50	50" Wheel-well Pipe Tray	50"W x 4"H x 8"D
PT55	55" Wheel-well Pipe Tray	55"W x 4"H x 8"D
PT60	60" Wheel-well Pipe Tray	60"W x 4"H x 8"D
80-FSV	10' Under-shelf Conduit Tray	63.25"W X 5.8"H X 6.3"D

FOLDING SHELVING

Available for Transit Mid & High Roof

If you need carry a variety of cargo or what you carry changes frequently, the folding shelf system will accommodate whatever your day might have in store for you. These systems are lightweight and durable giving you maximum payload capability without sacrificing quality.

All Shelves: 250 lbs. evenly distributed.

SHELVING UNITS

62425	36W x 63.75H x 20"D
62371	48W x 63.75H x 20"D
62372	60W x 63.75H x 20"D
62373	72W x 63.75H x 20"D

ADD-ON KITS

63670	36W x 63.75H x 20"D
62409	48W x 63.75H x 20"D
62410	60W x 63.75H x 20"D
62411	72W x 63.75H x 20"D

COMPONENTS

FSFMKFT	Mounting Feet	
FSFMKFTA	Mounting Foot Add-On	
FSFK2036	Shelf Kit, 36"W x 20"D	
FSFK2048	Shelf Kit, 48"W x 20"D	
FSFK2060	Shelf Kit, 60"W x 20"D	
FSFK2072	Shelf Kit, 72"W x 20"D	
FSFPKMH	Upright Kit, 2-Pack	
FSFPKMHA	Upright Kit Add-On	



Transit Low Roof

STORAGE MODULES ARE USEFUL COMBINATIONS OF SHELVING AND STORAGE.

When you need a variety of parts and tools to do the job, it is essential that you have them organized and easily accessible. Offering a variety of storage and workbench combinations, Adrian Steel Modules are the key to efficiency when working out of your van.



MD507 Shelf and Drawer Module

MD507 INCLUDES:

9	4-Drawer Unit w/ Lock
18	Welded 3-Shelf Unit w/
18	Dividers
19	2-Drawer Unit w/ Lock
40	Wheel-well Bin w/ Lock
43	3-Shelf Literature Rack

42"W x 46.5"H x 14"D



MD506 Shelf and Drawer Module

MD506 INCLUDES:

9	4-Drawer Unit w/ Lock	
12	Adjustable Single Shelf Cabinet w/Lock (2)	
19	2-Drawer Unit w/ Lock	
40	Wheel-well Bin w/ Lock	
43	3-Shelf Literature Rack	

42"W x 46.5"H x 14"D



MD508 Workbench Module

MD508 INCLUDES:

9	4-Drawer Unit w/ Lock
19	2-Drawer Unit w/ Lock
40	Wheel-well Bin w/ Lock
60105	Workbench Top

42"W x 26"H x 14/18"D



MD509 Workbench Module

MD509 INCLUDES:

8	3-Drawer Unit (2)
40	Wheel-well Bin w/ Lock
60105	Workbench Top
CB2	2-Book File

42"W x 31"H x 14/18"D

WORKBENCH MODULE FOR LOW, MEDIUM & HIGH ROOF

The MD608 Workbench Module features 84" of work top surface perfect for any mobile workshop. Shown with optional 17A 6-Shelf Catalog File and floor Rail Kit. See package 5274TL.

MD608 INCLUDES:

KMB36	Key Machine Base	
60105	Workbench Top (2)	
9	4-Drawer Unit w/ Lock (2)	
19	2-Drawer Unit w/ Lock (2)	
40	Wheel-well Bin w/ Lock	
14	Step Stool	



SPECIFIC JOBS DEMAND SPECIFIC STORAGE SOLUTIONS.

Cabinet and Drawer Modules provide secure storage for large and small tools and parts. The modular design allows you to get what you need now and the ability to add more when you need it. Whatever the job demands, Adrian has the storage solutions to transport your gear safely and securely.



Vented gas storage solutions

TANK CABINETS

- Provide vented storage for Propane, Mapp gas or CO2 tanks.
- Cabinets feature a full door gasket with two snap latches for positive door closure.
- Interior cabinet cradle and retaining straps (foam yokes for TA19) secure tanks and prevent movement.
- Floor vent and tubing are included for exhausting fumes.
- Propane cabinets store 20, 30 or 40 lb. tanks.
- Mapp Gas Cabinets store 6 1/2" diameter tanks.
- CO2 Tank Cabinets store 20 lb. cylinders.

MODEL	DESCRIPTION	CABINET SIZE
TA19	Compressed Gas Tank Cabinet	13"W x 32"H x 12-1/2"D





- Available in 12" and 18" front to rear lengths
- Can be used free standing or stacked with our lockable drawer units.
- Feature locking recessed tee-handles for secure storage and receive a durable gray powder coat finish.
- Cabinets feature an open side and can be combined for side-by-side use holding items up to 35" long.
- Optional end panel can be added to close off side when required.
- Include an adjustable shelf that can be removed
- Cabinets provide a solid surface to stack modular drawers, cabinets and bins.

MODEL	DESCRIPTION	CABINET SIZE
1	Adjustable Single Shelf Cabinet w/Lock	18"W x 22"H x 18"L
12	Adjustable Single Shelf Cabinet w/Lock	18"W x 22"H x 12"L
1A	Cabinet Shelf	No. 1
12A	Cabinet End Panel	No.12
12B	Shelf	No.12





40 & 40H - WHEEL WELL COVER CABINET

- Wheel well cover cabinets are designed with an open back and bottom.
- · Serves as an enclosure for rear wheel wells.
- Provides a solid surface to stack modular drawers, cabinets and bins.
- Cabinets come with locking recessed tee-handles for secure storage.
- Finished with a durable gray powder coat finish.
- Cabinet size 42"W x 12.5"H x 14"L



- Full-door Lockers feature a 46" high storage space with 3 removable shelves.
- Locker doors are reversible for flexibility and feature locked recessed T-handles for security.
- Cabinet Lockers taper from 14" to 12" from front to back in depth at top and bottom to maximize aisle space.

MODEL	DESCRIPTION	CABINET SIZE
CL1446R	Adjustable 3-Shelf Cabinet w/ Lock	18"W x 46"H x 14"D
CL1446R	Adjustable 3-Shelf Cabinet w/ Lock	18"W x 46"H x 14"D





2.5" deep drawers come with ABS divided and removable trays perfect for small parts.

HEAVY DUTY GLIDES!

LATCHED





Latched & Locked	Latched & Unlocked	Drawers Unlatched	Drawers Open
MODEL	DESCRIPTION	DRAWER SIZE (Q	(TY.)
19	2-Drawer Unit w/ Lock	16"W x 5"D x 11-1/2	2″L (2)
919	3-Drawer Unit w/ Lock	16"W x 2-1/2"D x 11-1/2"L (2) 16"W x 5"D x 11-1/2"L (1)	
9	4-Drawer Unit w/ Lock	16"W x 2-1/2"D x 11-1/2"L (
27	Drawer Divider Assembly	19 or 919 Drawer	(1)

Steel outer cabinet measures 18"W x 12"H x 12"L.

DRAWER UNITS -LOCK 'N LATCH SYSTEM

- Our exclusive Lock 'n Latch system provides a choice of drawers open, drawers retained or drawers locked position.
- Drawers are made of an engineered composite material for durability with heavy-duty drawer glides for support and smoother drawer operation.
- The new drawer glides significantly increase the ease of use when opening and closing the drawer units. They all but eliminate the rattle noise of the drawers when the driving the vehicle.
- Drawers and glides can be repositioned within cabinet for increased flexibility.
- Divide 5" deep drawers into compartments using optional metal "egg crate" dividers.



DRAWER COMPONENTS

- Organize small parts with our flexible and rugged composite Drawer Components.
- Drawer retention stops prevent drawers from opening while the vehicle is in transit.
- Made of a hi-impact polymer for a quiet operation.
- Each drawer comes with 2 dividers and 7 divider slots.
- Interlocking feature allows up to 2 units stacked vertically or multiple units horizontally.
- Choose from Adrian Steel's pre-configured drawer systems or create your own
- Drawer system from the base models.

MODEL	DESCRIPTION	OVERALL SIZE
DC6	3-Drawer Unit	6"W x 12"H x 12"D
DC12	3-Drawer Unit	12"W x 12"H x 12"D
31160-0	Divider for DC6	
31161-0	Divider for DC12	

5lb. weight capacity per drawer.





DRAWER UNITS – LOCKING HINGE AND HASP

- Drawers are welded and have reinforced drawer slides for strength.
- Can be locked with a padlock (not included) for security.
- Divide drawers with optional metal "egg crate" dividers.

MODEL	DESCRIPTION	DRAWER SIZE (QTY.)
8	3-Drawer Unit	16"W x 5"D x 11-1/2"L (3)
2	4-Drawer Unit	16"W x 5"D x 17-1/2"(4)

#2 Cabinet Size 18"W x 24"H x 18"L #8 Cabinet Size 18"W x 18"H x 12"L

PPCS

BE MORE EFFICIENT WITH INVENTORY THAT IS READY TO GO WHEN AND WHERE YOU ARE.

Versatile, lightweight, durable, convenient and mobile - these Portable Parts Cases are perfect for the tech who needs to carry small parts and inventory to the job-site.

The impact resistant body can be organized with the included adjustable dividers. The see-through lids with snap latches make identifying contents easy.

PPCS 14" x 14" x 3.75" **PPCL** 14" x 14" x 6.25"



15.5" x 11.25" x 37.5" ***** FIRST AID KIT NOT INCLUDED (#15372-0)



CHPPC5SM 16.5" x 14" x 35"



PPCL

Add a single **CH1514SGL** 15" x 14" x 12" or double CH-1514DBL 15" x 14" x 12" Case Holder to an existing shelf to house included cases that stay put while in transport.

INCORPORATE THE PORTABLE PARTS CASES INTO YOUR VAN WITH THE STORAGE OPTION THAT FITS YOUR NEED.

Three different **Case Holder** options give you the ability to house multiple Portable Parts Cases near the vehicle door for easy access to grab-and-go. The CH-EP and CHPPC5SM include a tray that holds an optional first aid kit and feature slanted shelves.

The CHPPC4S includes four PPCS cases and each shelf has a retaining lip to keep cases in place.



14 3/8" x 14 3/8" x 18"

A CENTER CONSOLE DESK KEEPS ELECTRONICS SECURE AND OUT OF SIGHT.

Designed to be mounted in the cab, between the front seats.



Tech Desk Console for Ford Transit

- · Designed to mount between
- The front seats.
- · 2 USB Ports.
- Non-Slip lid tray to keep items from falling of during transit.
- Internal Organization.
- · Lockable Lid.
- · Interior LED lights.

TDC6 Tech Desk Console - Fits Ford Transit, up to 2020 **TDC9 Tech Desk Console** - Fits Ford Transit, 2021 and on



Center Console Desk for Ford Transit

- Designed to mount between the front seats.
- Rugged steel construction with a hinged worktop and key locking paddle handle.
- Convenient lid mounted clip holds papers in place on the writing surface.
- Center Console Desks mount securely to the vehicle floor, and can be removed for service.
- Measures 6.7" W, 18.3"H, 22.3"D

CCD6 Center Console - Fits Ford Transit, up to 2020 CCD9 Center Console - Fits Ford Transit, 2021 and on CCDHF6 Center Console Hanging File CCDHF9 Center Console Hanging File


LITERATURE FILES



- **1: CB5 5-Slot Literature Rack** Mount on partition or other vertical surface. 2-1/2" deep pockets. Overall size: 12"W, 24"H, 2-1/2"D.
- **2: CB7 7-Slot Literature Rack** Mount on partition or other vertical surface. 6-3/4" deep pockets. Overall size: 14-3/4"W, 28-7/8"H, 7"D.
- **3: 17A 6-Shelf Catalog File** Designed for catalogs but also serves to store a variety of materials between the 3" shelf spacings. Overall size: 11"W, 24"H, 12"D.
- **4: 43 3-Shelf Literature Rack** Fits in narrow spaces. It has three tilted shelves. Perfect for binders and catalogs. Overall size: 6" W, 34" H, 12" D.

5: BH4 4-Slot Literature Rack Designed to mount on partition or almost any vertical surface. Excellent for binders. Each pocket is 2 1/2" deep. Overall size: 12-3/4" W, 19-1/2" H, 2-1/2" D.

ADRIAN'S FLOOR DRAWER IS THE FINEST FLOOR STORAGE UNIT YOU CAN BUY.



- 14 Gauge steel outer cabinets are constructed with top channel cross support members for strength and rigidity.
- Drawers are constructed with double sidewalls to prevent bowing and to accommodate items up to 48" in length.
- The anti-slam latch stops drawers from completely closing without positive latch activation.
- Heavy-duty grab handle and push button lock allows for comfortable, one-handed drawer operation.
- Durable powder coat finish will provide years of rugged service.
- Easy glide drawers with full width recessed conveyor roller at front and hardened steel roller bearings at rear.
- Install at rear or side doors, and units can be stacked.







FLOOR DRAWER DEEP SERIES

DESCRIPTION	CABINET SIZE	DRAWER SIZE	DIVIDER (QTY.)	
Single Compartment	10"\N × 12"U × E1 1/2"D	0 E/0"\N × 0 1/2"U × 40 1/2"D	DV9(5)	
Floor Drawer	10 W X 12 H X 31-1/2 D	9-3/6 W X 6-1/2 H X 46-1/2 D	DV9(3)	
Single Compartment	20″M v 12″H v E1 1/2″D	10 E/9"\N × 9 1/2" L × 49 1/2" D	DV19(5)	
Floor Drawer	20 W X 12 H X 31-1/2 D	19-3/8 W X 8-1/2 H X 48-1/2 D	DV 19(3)	
Triple Compartment	40″W × 12″H × 51.1/2″D	0.5/9"\N × 9.1/2" H × 49.1/2" D (2)	DV9(10)	
Floor Drawer	40 W X 12 11 X 31-1/2 D	9-3/6 W X 6-1/2 11 X 46-1/2 D (2)	DV9(10)	
		19-5/8"W x 8-1/2"H x 48-1/2"D	DV19(5)	
	Single Compartment Floor Drawer Single Compartment Floor Drawer Triple Compartment	Single Compartment Floor Drawer Single Compartment Floor Drawer Single Compartment Floor Drawer Triple Compartment 40"W x 12"H x 51-1/2"D	Single Compartment Floor Drawer 10"W x 12"H x 51-1/2"D 9-5/8"W x 8-1/2"H x 48-1/2"D Single Compartment Floor Drawer 20"W x 12"H x 51-1/2"D 19-5/8"W x 8-1/2"H x 48-1/2"D Triple Compartment Floor Drawer 40"W x 12"H x 51-1/2"D 9-5/8"W x 8-1/2"H x 48-1/2"D (2)	

Floor Drawer Dividers are available and are sold individually.

Anti-slam latch







FLOOR DRAWER SHALLOW SERIES Floor Drawer quality in a lower profile

MODEL	DESCRIPTION	CABINET SIZE	DRAWER SIZE	DIVIDER (QTY.)
SAJ-10	Single Compartment Floor Drawer	10"W x 8-1/2"H x 51-1/2"D	9-5/8"W x 5-1/4"H x 48-1/2"D	DVJ9(5)
SAJ-20	Single Compartment Floor Drawer	20"W x 8-1/2"H x 51-1/2"D	19-5/8"W x 5-1/4"H x 48-1/2"D	DVJ19(5)
SAJ-30	Double Compartment Floor Drawer	30"W x 8-1/2"H x 51-1/2"D	9-5/8"W x 5-1/4"H x 48-1/2"D	DVJ9(5
			19-5/8"W x 5-1/4"H x 48-1/2"D	
SAJ-40	Triple Compartment Floor Drawer	40"W x 8-1/2"H x 51-1/2"D	9-5/8"W x 5-1/4"H x 48-1/2"D (2)	DVJ9(10)

REEL HOLDERS

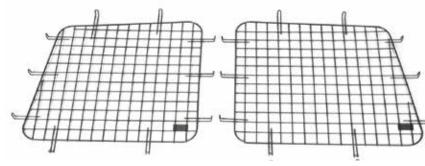
WRH5 5-Bar Spool Holder Five removable bars hold wire spools up to 6" in diameter. Reel Holder mounts to shelf ends or any vertical surface.

Overall size: 12" W, 25" H, 4" D





WIRE WINDOW SCREENS



Wire Window Screens add security to cargo area windows. Contoured to fit the window and feature a non-glare gray powder coat finish.

Transit Low Roof:

60-134 Passenger Side Rear Door Security Screen

60-135 Driver Side Rear Door Security Screen

60-138 Passenger Side Sliding Door Security Screen

60-140 Passenger Side Door Security Screen

60-141 Passenger Side Door Security Screen

60-TRLHDRD Passenger Side Hinged & Rear Doors Security Screen Kit

60-TRLRDR Rear Doors Security Screen Kit

60-TRLSDR Passenger Side Sliding & Rear Doors Security Screen

Transit Mid & High Roof

60-132 Passenger Side Rear Door Security Screen

60-133 Driver Side Rear Door Security Screen

60-136 Passenger Side Sliding Door Security Screen

60-TRMHRDR Rear Doors Security Screen Kit

60-TRMHSDR Passenger Side Sliding & Rear Doors Security Screen Kit

Transit Connect:

60-TC14RB Rear Doors Security Screen Kit **60-TCS14S** Sliding Doors Security Screen Kit

60-TCL14S Sliding Doors Security Screen Kit

ADRIAN'S BLUE BIN SYSTEM IS PERFECT FOR VISUAL INVENTORY MANAGEMENT.

- 6" and 12" bins maximize the ADseries shelf space.
- The bins can nest on top of each other when at the job site or in the warehouse getting filled to go.
- Add a label to the front so you can find parts quickly
- Each bin can accommodate one optional divider.





MODEL	DESCRIPTION
SBIN060614	Snap In Bin
SBIN120614	Snap In Bin Divider
SBINDIV	Snap In Bin Divider



SBIN060614



ERGONOMIC TANK RACK SYSTEM

OUR MOST FLEXIBLE AND ERGONOMIC TANK RACK SYSTEM, EVER.

The all-new Adrian Steel EZLoad™ Tank Racks are a revolution in design, ergonomics, and real-life use. The modular, patent pending design allows you to build a perfect configuration of 30-50 lb. tanks and/or acetylene tank options based on what you need carry. You can stack, mix and match or add top trays to find the best configuration for your business.



ANGLE

(II) ADRIAN STEEL

CARGO ACCESSORIES

These products are designed to create an organized solution for Aerosol Cans, Caulk Tubes, Gas Cylinders and other miscellaneous cargo.

Item	Model	Description	Width	Depth	Height
1	DST21	Door Storage Tray	20"	4"	8″
2	DT21	Door Tray, No Lid	20"	4"	4"
3	DTL21	Door Tray Lid for DT21 only	18"	4"	.5"
4	DTWL21	Door Tray w/ Latching Lid	20"	4"	4"
5	66246	Open Storage Box Tray, 24"	24"	5″	4.75"
6	66206	Open Storage Box Tray, 14"	14"	5″	4.75"
7	ACT3	3-Place Aerosol Can Holder	12"	4"	7″
8	ACT4	4-Place Aerosol Can Holder	15.5"	4"	7″
9	66761	Gas Cylinder/Spray Bottle Holder, Small	14"	5"	10"
10	66764	Gas Cylinder/Spray Bottle Holder, Large	24"	5″	10"
11	CHS5	5-Slot Caulk Tube Holder, 10 oz.	14"	3.5"	8.5"
12	CHS8	8-Slot Caulk Tube Holder, 10 oz.	23"	3.5"	8.5"
13	CHL4	4-Slot Caulk Tube Holder, 29 oz.	14"	5″	9.5"
14	CHL7	7-Slot Caulk Tube Holder, 29 oz.	23"	5"	9.5"
15	14	Step Stool	20"	13"	12"
16	UH10	Utility Hook, 1"	-	-	-
17	UH25	Utility Hook, 2.5"	-	-	-
18	UH50	Utility Hook, 5"	-	-	-
19	TA1WAD	4-Hook Bar	12"	2"	4.5"
20	TA2	Hard Hat Holder	10.5"	2.5"	9″
21	66881	Instant Folding Work Table	24"	18"	
22	VMA24F	Professionals Folding Vise, No Vise	-	24"	-
23	VMA24F-WV	Professionals Folding Vise, With Snap-On® Vise	-	24"	-
24	66241	Battery Charging Station	-	-	-
25	WRH5	Wire Reel Holder	12"	4"	25"
26	GHFT	Grab Handle	-	-	-
27	STEPFTRD	Rear Door Safety Step	-	-	-
28	STEPFTSD	Side Door Safety Step	-	-	-
29	STEPFT130	Side Door Safety Step, Transit 130"	-	-	































Adrian**5**teel.com

Transit



UP TO 50% LIGHTER OPERATION

The ProLift™ is up to 50% easier to operate than comparable drop-down style ladder racks. This makes it the easiest and safest drop-down ladder rack system on the market. Using unique patent pending mechanical advantages and high-performance spring assist struts, ProLift™ raises and lowers ladders with an almost effortless pull, saving you time and energy while reducing back and shoulder injuries.

Built on Adrian Steel's new flagship Profile™ rack system, the ProLift™ is low profile, lightweight and built to last.

AVAILABLE IN STANDARD-DROP & MAX-DROP OPTIONS



Standard-Drop ProLift™ has a single function that lowers the ladder to a single set height. Uses hook brackets to hold and secure ladders.

Only available for full-size low roof vans. Compact vans coming soon.




Max-Drop ProLift™ has a single function that lowers the ladder to a single set height and a secondary function that lowers the rear of the ladder even further to a safer more ergonomic height. Most similar to our previous DDLR drop down series.

Available for Low, Mid & High Roof Vans

		Part Number:	Description:	Vehicle Platform:
	Full Rack	PLS61TL	Passenger Side Standard-Drop ProLift	Transit Low Roof
	Full Rack	PLS63TL	Dual Side Standard-Drop ProLift	Transit Low Roof
Standard-Drop	Full Rack	PLS64TL	Passenger Side Standard-Drop, Driver Side Grip-Lock	Transit Low Roof
	Component	SDPLDS	Driver Side Standard-Drop ProLift Kit	Transit Low Roof
	Component	SDPLPS	Passenger Side Standard-Drop ProLift Kit	Transit Low Roof
	Full Rack	PLM61TL	Passenger Side Max-Drop ProLift Ladder Rack	Transit Low Roof
	Full Rack	PLM63TL	Dual Side Max-Drop ProLift Ladder Rack	Transit Low Roof
	Full Rack	PLM64TL	Combo Max-Drop & Grip-Lock Ladder Rack	Transit Low Roof
	Component	DDPLDS	Driver Side Max-Drop ProLift Kit	Transit Low Roof
Max-Drop	Component	DDPLPS	Passenger Side Max-Drop ProLift Kit	Transit Low Roof
	Full Rack	PLM61TMH	Passenger Side Max-Drop ProLift	Transit Mid/High Roof
	Full Rack	PLM63TMH	Dual Side Max-Drop ProLift	Transit Mid/High Roof
	Component	DDPLDSMH	Driver Side Max-Drop ProLift Kit	Transit Mid/High Roof
	Component	DDPLPSMH	Passenger Side Max-Drop ProLift Kit	Transit Mid/High Roof
	Full Kit	70-1NGLR	4" End Caps for PVC Conduit Kit	Transit Low Roof
Counduit Kits	Full Kit	70-2NGLR	6" End Caps for PVC Conduit Kit	Transit Low Roof
Countual Kits	Full Kit	80-1NGLR	10'6" Aluminum Conduit Kit	Transit Low Roof
	Full Kit	80-2NGLR	12'6" Aluminum Conduit Kit	Transit Low Roof





LOCKABLE ATTACHED HANDLE

Prevents losing your ladder rack handle and 1 wasting time obtaining a new one. Pad-Lock capable to prevent theft.

PULL ASSIST GAS SPRINGS

Dampens the load during operation to 2 prevent damage to the vehicle while also reducing operating force.

RUGGED WEAR STRIPS

3 Protects and helps increase the life of your ladders.

ADJUSTABLE CLAMP PADS Get a snug fit on any ladder with just a half

inch wrench or ratchet/socket.

LADDER GUIDE / VAN GUARD

Help guide the ladder into the front bracket 5 while also preventing damage to the van from the ladder.

SECONDARY SLIDE (MAX-DROP)

The secondary slide lowers the ladder to 6 a lower more ergonomic reach height to prevent back and shoulder injuries during operation.















Transit Low Roof





Gain better peace-of-mind with the new PROFILE™ Grip-Lock Ladder Rack. Simple one handle operation and adjustable clamping pads provide safe and easy operation with flexibility to carry a wide variety of ladders.

The 'Gorilla' of locking ladder systems. Rust-free, heavy duty aluminum construction with ultra-premium wear strips and long-lasting components.





Part Number: Description:

Transit Low Roof

GL61TL Passenger Side Grip-Lock Ladder Rack
GL63TL Dual Side Grip-Lock Ladder Rack

Transit Connect

GL61TC Passenger Side Grip-Lock Ladder Rack
GL63TLC Dual Side Grip-Lock Ladder Rack

Components

RRKFT Mounting Roof Rail Kit
GL-FSVDS Driver Side Grip-Lock Kit
GL-FSVPS Passenger Side Grip-Lock Kit

Conduit Kits

70-1NGLR 4" End Caps for PVC Conduit Kit 70-2NGLR 6" End Caps for PVC Conduit Kit 80-1NGLR 10'6" Aluminum Conduit Kit 80-2NGLR 12'6" Aluminum Conduit Kit



See it in action on AdrianSteel.com

Interior Ladder Storage





LADDER KEEPER

- Designed to be loaded from outside the vehicle with a spring loaded clamp.
- Clears your aisle space by getting your ladder off the floor.

LK8FT fits 130" WB Transit, Low and Medium roof, and can carry up to a 6 ft. ladder.

LK8FT148 fits 148" WB Transit, Low, Medium and High roof, and can carry up to a 8 ft. ladder. (Does not fit 148EXT WB.)

ILR - INTERIOR LADDER

OUT OF THE WAY, BUT NEVER OUT OF REACH.

When you transport your ladders within the cargo area of your van, you reduce the wear and tear on the ladder, and on yourself with easy to access and operate ladder storage solutions.

• Customers will appreciate your use of clean, well taken care of equipment rather than bringing the outside mess into their home.



Adrian Steel PROFILE™

HD Utility Rack.

The perfect rack for your business.

Select a pre-configured rack developed for common industry needs or take charge and build your own with our configuration tool. This new system is low profile, aerodynamic, lightweight & tough. The clean, simplistic and corrosion resistant construction with stainless steel hardware and durable powder-coat finish is built to withstand heavy use and ensure years of dependability.

Mix and match components and accessories give you the flexibility to get the perfect rack for your business in less time and with less hassle.

Designed to adapt to almost any vehicle (truck, trailer and topper mounting coming soon) and the unique modular design can be easily upgraded for specific utility use.

1. Minimalistic Design.

Sleek, low-profile for great looking integration on any vehicle and was specifically designed and tested to prevent wind noise.

2. Safe, Secure Loading.

Multiple integrated tie-down points come standard for quick and safe transportation.

3. Rugged Wear Strip.

Why let loading and unloading take a toll on your gear and rack systems? Our new, extra-thick Wear Strip comes standard to protect equipment and T-slot crossbars, while keeping debris out of the channels.

4. Industry-Leading Customization.

Profile™ Crossbars have builtin channels for adding Ladder Stops, Rear Roller Assist, Built-In Ratchets, Conduit Kits and additional accessories.

5. 750lb. Load Capacity.

3" x 1.5" Heavy Duty, reinforced extruded aluminum crossbars are tested to support up to 250LBS per crossbar for maximum roof loading capacity.

(Always follow OEM roof rating weight standards for safest loading capacity)













Spec & Tech:

PROUDLY MADE IN THE U.S.A.

Rust-free construction with aluminum and galvannealed steel components and stainless-steel hardware.

Simple no-drill installation secured to factory mounting points or drip rails

500LB - 750LB (2 or 3 crossbars) weight capacity. Always follow OEM recommended roof rating standards.

Long lasting DURA™ Powder-Coat Finish in TRU white.

30 minute installation time. (Varies by configuration)



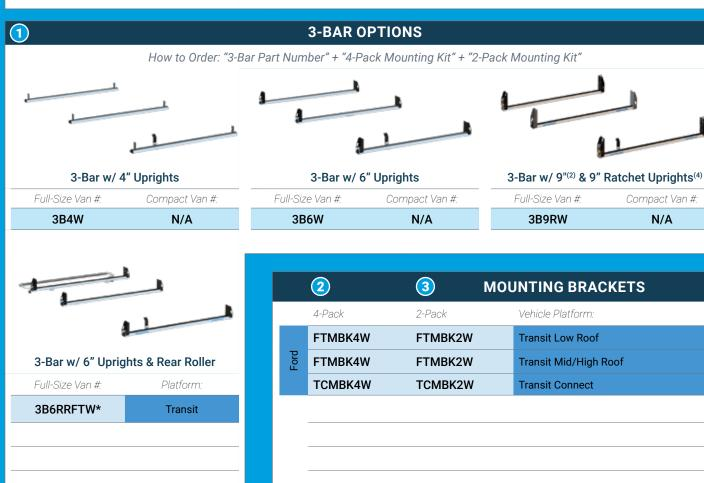


*Does not work with Transit High Roof 148" Extended or Sprinter High Roof 170" Extended

The perfect rack for your business.

Select a pre-configured rack developed for common industry needs or take charge and build your own with our configuration tool.






		4-Pack	2-Pack	Vehicle Platform:
		FTMBK4W	FTMBK2W	Transit Low Roof
	Ford	FTMBK4W	FTMBK2W	Transit Mid/High Roof
		TCMBK4W	TCMBK2W	Transit Connect
ı				


Compact Van #:

N/A

What to order:	1		2		3	
2-Bar Rack:	2-Bar Rack part number	+	4-Pack part number			
3-Bar Rack:	3-Bar Rack part number	+	4-Pack part number	+	2-Pack part number	



Ford Transit Mid & High Roof




A SAFER, MORE EFFICIENT LAST MILE LIFESTYLE



Sliding Partition

- Easy open door with quick access to cargo area.
- Reduces climbing in and out of the van by half.
- Barrier that helps protect the occupants from shifting cargo



Steps (Rear & Side Doors)

- · Slip resistant platform for sure footing.
- Grated platform allows dirt and water to drain through preventing build-up.
- Safely enter/exit van with steps that reduces height to climb in out of the van.





Folding Shelves

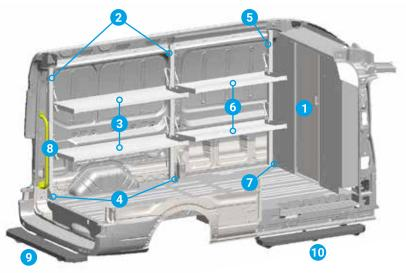
- Flexible storage for a variety of package sizes
- Strong lightweight aluminum shelves to maximize payload
- Gas struts quiet the shelving while reducing strain of moving shelves up or down.
- 20" deep with 2" lip and available in 36",48"60" and 72" lengths



Grab Handles (Rear & Side Doors)

- Helps maintains balance when entering/leaving the vehicle
- Reduces fatigue of climbing in and out of the vehicle
- Point on contact in case of slip trip or fall

Transit Mid & High Roof 148"

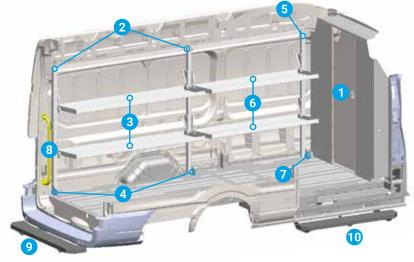




Item:	Description:	Part Number:	Qty:
1	Sliding Partition	SPARFTM (Mid) SPARFTH (High)	1
2	Post Mounting Kit	FSFPKMH	2
3	Folding Shelf Kit, 20 x 60	FSFK2060 *	2
4	Shelf Mounting Kit	FSFMKFT *	2
5	Post Mounting Kit Add-On	FSFPKMHA	1

Item	: Description:	Part Number:	Qty:
6	Folding Shelf Kit, 20 x 48	FSFK2048 *	1
7	Shelf Mounting Kit Add-On	FSFMKFTA	1
8	Grab Handle	GHFT	2
9	Rear Step	STEPFTRD	1
10	Side Step	STEPFTSD	1

Transit High Roof 148" Extended





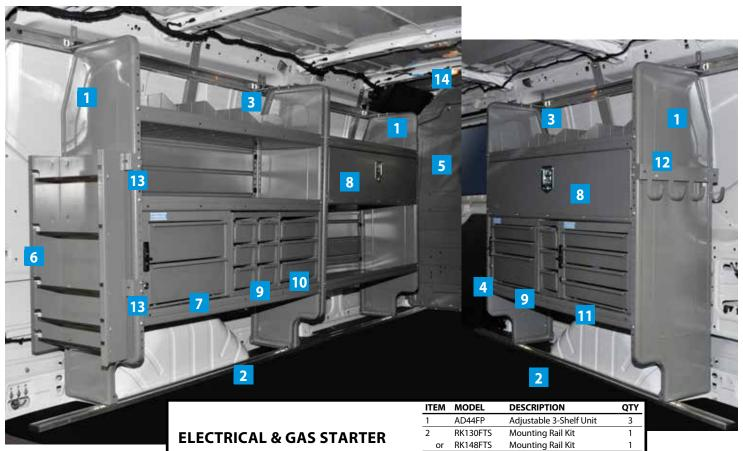
Item:	Description:	Part Number:	Qty:
1	Sliding Partition	SPARFTH	1
2	Post Mounting Kit	FSFPKMH	2
3	Folding Shelf Kit, 20 x 72	FSFK2072 *	2
4	Shelf Mounting Kit	FSFMKFT *	2
5	Post Mounting Kit Add-On	FSFPKMHA	1

* Part numb	er comes as	a 2 pack.
-------------	-------------	-----------

Item:	Description:	Part Number:	Qty:
6	Folding Shelf Kit, 20 x 60 *	FSFK2060	1
7	Shelf Mounting Kit Add-On	FSFMKFTA	1
8	Grab Handle	GHFT	2
9	Rear Step	STEPFTRD	1
10	Side Step	STEPFTSD	1

^{*} Part number comes as a 2 pack.

Transit Low Roof



PACKAGE

4319TL130 Transit 130"WB Low Roof 4319TL148 Transit 148"WB Low Roof

IIEM	MODEL	DESCRIPTION	QIY
1	AD44FP	Adjustable 3-Shelf Unit	3
2	RK130FTS	Mounting Rail Kit	1
or	RK148FTS	Mounting Rail Kit	1
3	DV14C8	14" Shelf Dividers	1
4	919	3-Drawer Unit w/ Lock	1
_	C1MOLICOFCV	Steel Partition Panel Kit w/	1
5 S1M2HC2FSV	Visibility & Door Kit	<u>'</u>	
6	WRH5	5-Bar Spool Holder	1
7	19	2-Drawer Unit w/ Lock	1
8	DK4208	Door Kit w/ Open Back	2
9	DC6	3-Drawer Unit	3
10	DC12	3-Drawer Unit	1
11	9	4-Drawer Unit w/ Lock	1
12	TA1WAD	4-Hook Bar w/ Adapter	1
12	DDK1 4FDC	End Panel Mounting	2
13 BRK14EPS	DNN 14EPS	Bracket	
14	WKC1FDTS	Steel Partition Mounting Kit	1
		<u> </u>	

GENERAL SERVICE STARTER PACKAGE

4317TL130 Transit 130"WB Low Roof **4317TL148** Transit 148"WB Low Roof

ITEM	MODEL	DESCRIPTION	QTY
1	AD44FP	Adjustable 3-Shelf Unit	3
2	RK130FTS	Mounting Rail Kit	1
or	RK148FTS	Mounting Rail Kit	1
3	DV14C8	14" Shelf Dividers	1
4	919	3-Drawer Unit w/ Lock	1
5	CALADUSCOFCIA	Steel Partition Panel Kit	
5	S1M2HC2FSV	w/ Visibility & Door Kit	1
6	UH50	Utility Hook	2
7	DK4208	Door Kit w/ Open Back	2
8	TA1WAD	4-Hook Bar w/ Adapter	1
9	19	2-Drawer Unit w/ Lock	1
10	DC6	3-Drawer Unit	1
	DDI/1 4EDC	End Panel Mounting	
11	BRK14EPS	Bracket	1
12	WKC1FDTS	Steel Partition	1
12	WKCIFDIS	Mounting Kit	






Transit Low Roof

PLUMBING & HVAC STARTER PACKAGE

4318TL130 Transit 130"WB Low Roof **4318TL148** Transit 148"WB Low Roof

ITEM	MODEL	DESCRIPTION	QTY
1	AD44FP	Adjustable 3-Shelf Unit	3
2	RK130FTS	Mounting Rail Kit	1
or	RK148FTS	Mounting Rail Kit	1
3	DV14C8	14" Shelf Dividers	1
4	919	3-Drawer Unit w/ Lock	1
5	S1M2HC2FSV	Partition with door	1
6	TR230150	Welded Tank Rack	1
7	19	2-Drawer Unit w/ Lock	2
8	DC6	3-Drawer Unit	3
9	DC12	3-Drawer Unit	1
10	DK4208	Door Kit w/ Open Back	2
11	TA1WAD	4-Hook Bar w/ Adapter	1
12	RKAWTR	Welded Tank Rack Rail	1
12	NNAVVIN	Adapter	<u>'</u>
13	WKC1FDTS	Steel Partition Mounting	1
13	WINCIFUIS	Kit	_ '

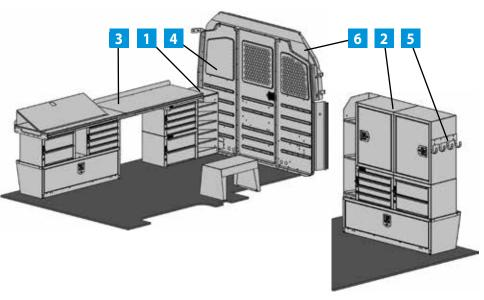




LOCKSMITH STARTER PACKAGE

5274TL Transit 130"/148"WB Low Roof

ITEM	MODEL	DESCRIPTION	QTY
1	17A	6-Shelf Catalog File	1
2	MDF06	Shelf and Drawer	1
2	MD506	Module	'
3	MD608	Workbench Module	1
4	S1M2HC2FSV	Partition with door	1
5	TA1	4-Hook Bar	1
6	WKC1FDTS	Steel Partition Mounting	1
0	WACIFDIS	Kit	'



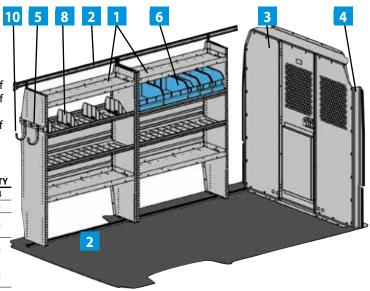
Transit Medium & High Roof

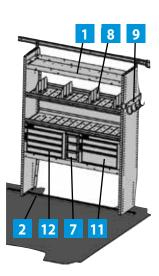
GENERAL SERVICE STARTER PACKAGE

4317TM130 Transit 130"WB Med Roof **4317TM148** Transit 148"WB Med Roof

4317TH148 Transit 148"WB High Roof **4317TH148X** Transit 148"EXT WB High Roof

ITEM	MODEL	DESCRIPTION	QTY
1	HAD4459	Hybrid 4-Shelf Unit	3
2	RAIL KIT	*see list below	1
3	S1M2HC2PM	Steel Partition Panel Kit w/ Visibility & Door Kit	1
4	WKC1FDTM	Steel Partition Mounting Kit	1
or	WKC1FDTH	Steel Partition Mounting Kit	1
5	BRK14EPS	End Panel Mounting Bracket	1
6	BR36212	Bin Set for Adjustable Shelving	1
7	DC6	3-Drawer Unit	1
8	DV14C8	14" Shelf Dividers	1
9	TA1WAD	4-Hook Bar w/ Adapter	1
10	UH50	Utility Hook	2
11	919	3-Drawer Unit w/ Lock	1
12	9	4-Drawer Unit w/ Lock	1





*RAIL KITS

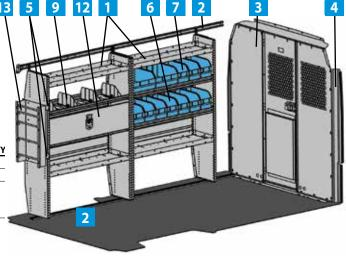
MODEL	DESCRIPTION
RK130FTM	Mounting Rail Kit
RK148FTM	Mounting Rail Kit
RK148FTHE	Mounting Rail Kit

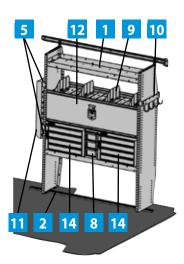
ELECTRICAL & GAS STARTER PACKAGE

4319TM130 Transit 130"WB Med Roof **4319TM148** Transit 148"WB Med Roof

4319TH148 Transit 148"WB High Roof **4319TH148X** Transit 148"EXT WB High Roof

ITEM	MODEL	DESCRIPTION	QTY
1	HAD4459	Hybrid 4-Shelf Unit	3
2	RAIL KIT	*see list below	1
		Steel Partition Panel	
3	S1M2HC2PM	Kit w/ Visibility &	1
		Door Kit	
4	WKC1FDTM	Steel Partition	1
4	WKCIFDIM	Mounting Kit	ı
۰.	WKC1FDTH	Steel Partition	1
or	WKCIFDIN	Mounting Kit	1
5	DD1/4 4EDC	End Panel Mounting	4
5	BRK14EPS	Bracket	4
6	BR76012	Bin Set for Adjustable	1
	DR/0012	Shelving	'
7	BR36212	Bin Set for Adjustable	1
/	BK30212	Shelving	- 1
8	DC6	3-Drawer Unit	1
9	DV14C8	14" Shelf Dividers	1
10	TA1WAD	4-Hook Bar w/ Adapter	1
11	CB5	5-Slot Literature Rack	1
12	DK4210	Door Kit w/ Open Back	2
13	WRH5	5-Bar Spool Holder	1
14	9	4-Drawer Unit w/ Lock	2





*RAIL KITS

MODEL	DESCRIPTION
RK130FTM	Mounting Rail Kit
RK148FTM	Mounting Rail Kit
RK148FTHE	Mounting Rail Kit

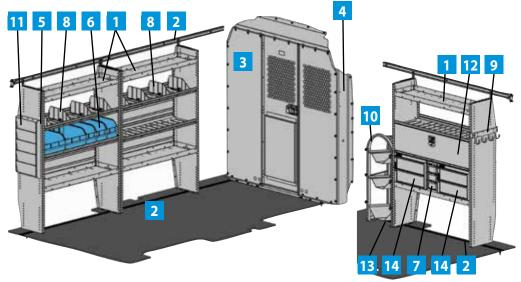
Transit Medium & High Roof

PLUMBING & HVAC STARTER PACKAGE

4318TM130 Transit 130"WB Med Roof **4318TM148** Transit 148"WB Med Roof

4318TH148 Transit 148"WB High Roof **4318TH148X** Transit 148"EXT WB High Roof

ITEM	MODEL	DESCRIPTION	QTY
1	HAD4459	Hybrid 4-Shelf Unit	3
2	RAIL KIT	*see list below	1
3	S1M2HC2PM	Steel Partition Panel Kit	1
	J I WIZI I CZI I W	w/ Visibility & Door Kit	
4	WKC1FDTM	Steel Partition	1
7	WINCHIDIW	Mounting Kit	'
or	WKC1FDTH	Steel Partition	1
OI	WKCIFDIH	Mounting Kit	
5	BRK14EPS	End Panel Mounting	2
J	DIN 14EF 3	Bracket	
6	BR36212	Bin Set for Adjustable	
0	DR30212	Shelving	1
7	DC6	3-Drawer Unit	1
8	DV14C8	14" Shelf Dividers	1
9	TA1WAD	4-Hook Bar w/ Adapter	1
10	TR230150	Welded Tank Rack	1
11	CB5	5-Slot Literature Rack	1
12	DK4210	Door Kit w/ Open Back	1
12	DICAMATE	Welded Tank Rack Rail	
13	RKAWTR	Adapter	1
14	19	2-Drawer Unit w/ Lock	2



*RAIL KITS

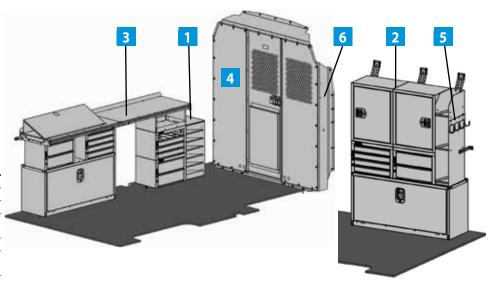
MODEL	DESCRIPTION
RK130FTM	Mounting Rail Kit
RK148FTM	Mounting Rail Kit
RK148FTHE	Mounting Rail Kit

LOCKSMITH STARTER PACKAGE

5274TM Transit 130"/148" WB Med Roof

5274TH Transit 148"/148" EXT WB High Roof

ITEM	MODEL	DESCRIPTION	QTY
1	17A	6-Shelf Catalog File	1
2	MD506PM	Drawer Cabinet Module	1
3	MD608PM	Workbench Module	1
4	S1M2HC2PM	Steel Partition Panel Kit w/ Visibility & Door Kit	1
5	TA1	4-Hook Bar	1
6	WKC1FDTM	Steel Partition Mounting Kit	1
or	WKC1FDTH	Steel Partition Mounting Kit	1



Transit Connect

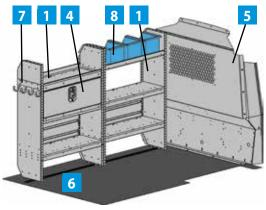


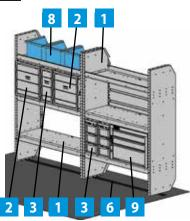


5219 **GENERAL SERVICE STARTER PACKAGE**

2014-on Transit Connect LWB

ITEM	MODEL	DESCRIPTION	QTY
1	AD1232TC14	Adjustable 3-Shelf Unit	4
2	DC12	3-Drawer Unit	2
3	DC6	3-Drawer Unit	2
4	DK32TC	Door Kit	1
5	P2TCS14	Steel Partition w/ Visibility	1
6	RKDTC14	Mounting Rail Kit	2
7	TA1	4-Hook Bar	1
8	28	Parts Bin	6
9	919	3-Drawer Unit w/ Lock	1





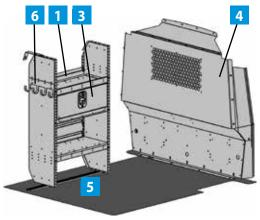


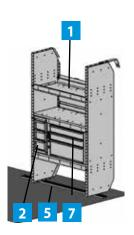


5225 **GENERAL SERVICE STARTER PACKAGE**

2014-on Transit Connect SWB

ITEM	MODEL	DESCRIPTION	QTY
1	AD1226TC14	Adjustable 3-Shelf Unit	2
2	DC6	3-Drawer Unit	1
3	DK26TC	Door Kit	1
4	P2TCS14	Steel Partition w/ Visibility	1
5	RKTC14	Mounting Rail Kit	2
6	TA1	4-Hook Bar	1
7	919	3-Drawer Unit w/ Lock	1



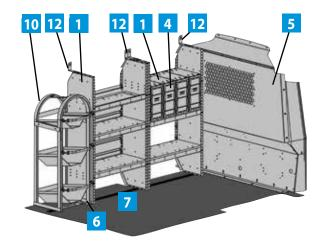


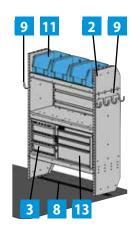
All illustrations, photos and specifications in this publication are based on the latest product information available at the time of content approval. The right is reserved to make changes at any time, without notice, in materials, specifications and models, and also to discontinue models.

Transit Connect

5217 HVAC Starter Package 2014-on Transit Connect LWB

ITEM	MODEL	DESCRIPTION	QTY	
1	AD1226TC14	Adjustable 3-Shelf Unit	2	
2	AD1232TC14	Adjustable 3-Shelf Unit	1	
3	DC12	3-Drawer Unit	1	
4	DC6	3-Drawer Unit	4	
5	P2TCS14	Steel Partition w/ Visibility	1	
6	RKAWTR	Welded Tank Rack Rail	1	
0		Adapter		
7	RKDTC14	Mounting Rail Kit	1	
8	RKTC14	Mounting Rail Kit	1	
9	TA1	4-Hook Bar	2	
10	TR130250	Welded Tank Rack	1	
11	28	Parts Bin	3	
12	46361-G	Mounting Bracket	3	
13	919	3-Drawer Unit w/ Lock	1	

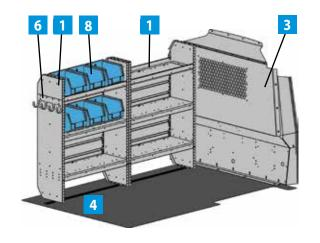


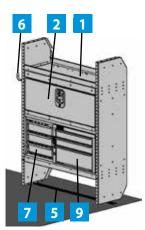


5220 **ELECTRICAL STARTER PACKAGE**

2014-on Transit Connect LWB

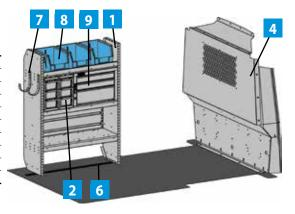
ITEM	MODEL	DESCRIPTION	QTY
1	AD1232TC14	Adjustable 3-Shelf Unit	3
2	DK32TC	Door Kit	1
3	P2TCS14	Steel Partition w/ Visibility	1
4	RKDTC14	Mounting Rail Kit	1
5	RKTC14	Mounting Rail Kit	1
6	TA1	4-Hook Bar	2
7	DC12	3-Drawer Unit	1
8	28	Parts Bin	6
9	919	3-Drawer Unit w/ Lock	1

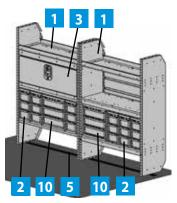




5222 **PLUMBING STARTER PACKAGE** 2014-on Transit Connect LWB

ITEM	MODEL	DESCRIPTION	QTY
1	AD1232TC14	Adjustable 3-Shelf Unit	3
2	DC6	3-Drawer Unit	8
3	DK32TC	Door Kit	1
4	P2TCS14	Steel Partition w/ Visibility	1
5	RKDTC14	Mounting Rail Kit	1
6	RKTC14	Mounting Rail Kit	1
7	UH50	Utility Hook	2
8	28	Parts Bin	3
9	919	3-Drawer Unit w/ Lock	1
10	DC12	3-Drawer Unit	2





All illustrations, photos and specifications in this publication are based on the latest product information available at the time of content approval. The right is reserved to make changes at any time, without notice, in materials, specifications and models, and also to discontinue models.

MODEL	PAGE	DESCRIPTION	MODEL	PAGE	DESCRIPTION	MODEL	PAGE	DESCRIPTION
			4319TH148X	34	Electrical & Gas Starter	80-2	25	Conduit Kit
1	14	Adjustable Single Shelf			Package	80-2NGLR	27	12'6" Conduit Kit
		CaBINEt w/Lock	4319TL130	28	Electrical & Gas Starter	8	13, 15	3-Drawer Unit
12	14	Adjustable Single Shelf	•		Package	9	15	4-Drawer Unit w/ Lock
		Cabinet w/Lock	4319TL148	34	Electrical & Gas Starter	919	15	3-Drawer Unit w/ Lock
12A	14	Cabinet End Panel			Package	66246	21	Open Storage Box Tray, 24"
14	21	Step Stool	4319TM130	34	Electrical & Gas Starter	66206	21	Open Storage Box Tray, 14"
17A	13, 17	6-Shelf Catalog File			Package	33881	21	Instant Folding Work Table
18	13, 17	Welded 3-Shelf Unit w/	4319TM148	34	Electrical & Gas Starter	66241	21	Battery Charging Station
10	13	Dividers	43191101140	34		66761	21	
10	15		4422	12	Package	. 00701	21	Gas Cylinder/Spray Bottle
19	15	2-Drawer Unit w/ Lock	4432	12	Welded 3-Shelf Unit			Holder, Small
1A	14	Cabinet Shelf	4442	12	Welded 3-Shelf Unit	66764	21	Gas Cylinder/Spray Bottle
130TR	20	Tank Rack, (1) 30 lb.	4450	12	Welded 3-Shelf Unit			Holder, Large
230TR	20	Tank Rack, (2) 30 lb.	45047	20	Burco glass rack	62425	12	Folding Shelf Unit, 36W x 20"
330TR	20	Tank Rack, (3) 30 lb.	46361-G	37	Mounting Bracket	62371	12	Folding Shelf Unit, 48W x 20"[
430TR	20	Tank Rack, (4) 30 lb.	4B	21	Parts Tray	62372	12	Folding Shelf Unit, 60W x 20"[
150TR	20	Tank Rack, (1) 50 lb.	5217	36	HVAC Starter Package	62373	12	Folding Shelf Unit, 72W x 20"[
250TR	20	Tank Rack, (2) 50 lb.	5219	36	General Service Starter	63670	12	Folding Shelf Unit Add-On Kit
350TR	20		3213	30	Package	05070	12	36W x 20"D
-		Tank Rack, (3) 50 lb.	5330	27		62.400	12	
130150TR	20	Tank Rack, (1) 30 lb. (1) 50 lb.	5220	37	Electrical Package	62409	12	Folding Shelf Unit Add-On Kit,
130250TR	20	Tank Rack, (1) 30 lb. (2) 50 lb.	5222	37	Plumbing Starter Package			48W x 20"D
230150TR	20	Tank Rack, (2) 30 lb. (1) 50 lb.	5225	37	General Service Starter	62410	12	Folding Shelf Unit Add-On Kit,
1ACTR	20	1-Acetylene Tank Holder			Package			60W x 20"D
2ACTR	20	2-Acetylene Tank Holder	5274TH	35	Locksmith Starter Package	62411	12	Folding Shelf Unit Add-On Kit,
2	15	4-Drawer Unit	5274TL	35	Locksmith Starter Package	•		72W x 20"D
27	15	Drawer Divider Assembly	5274TM	35	Locksmith Starter Package	ACT3	21	3-Place Aerosol Can Holder
28	12	Parts Bin	60-132	19	Passenger Side Rear Door	ACT4	21	4-Place Aerosol Can Holder
			00 132	17	-		10	
2B4W	28	2-Bar w/ 4" Uprights			Security Screen	AD1226TC14		Adjustable 3-Shelf Unit
2B6W	28	2-Bar w/ 6" Uprights	60-133	19	Driver Side Rear Door	AD1232TC14	10	Adjustable 3-Shelf Unit
2B9W	28	2-Bar w/ 9" Uprights			Security Screen	AD1426TC14	10	Adjustable 3-Shelf Unit
35325-G	10	32" ADseries Shelf	60-134	19	Passenger Side Rear Door	AD1432TC14	10	Adjustable 3-Shelf Unit
35327-G	10	44" ADseries Shelf			Security Screen	AD32FP	10, 11	Adjustable 3-Shelf Unit
35328-G	10	50" ADseries Shelf	60-135	19	Driver Side Rear Door	AD44FP	10, 11	Adjustable 3-Shelf Unit
3B4W	28	3-Bar w/ 4" Uprights			Security Screen	AD50FP	10, 11	Adjustable 3-Shelf Unit
3B6W	28	3-Bar w/ 6" Uprights	60-136	19	Passenger Side Sliding Door	BH4	17	4-Slot Literature Rack
3B9R9W	28	3-Bar w/ 9" & 9" Ratchet			Security Screen	BRK14EPS	10	End Panel Mounting Bracket
30311344	20		60-138	19	Passenger Side Sliding Door		17	5-Slot Literature Rack
20.000000	20	Uprights	00-136	19		CB5		
3B6RRFTW	28	3-Bar w/ 6" Uprights & Rear			Security Screen	CB7	17	7-Slot Literature Rack
		Roller, Transit	60-140	19	Passenger Side Door Security	CCD6	17	Center Console
40	14	Wheelhouse Bin			Screen	CCD9	17	Center Console
43	13, 17	3-Shelf Literature Rack	60-141	19	Passenger Side Door Security	CCDHF6	17	Center Console Hanging File
4317TH148	34	General Service Starter			Screen	CCDLTH	17	Center Console Laptop
		Package	60-TC14RB	19	Rear Doors Security Screen			Holder
4317TH148X	34	General Service Starter			Kit	CHS5	21	5-Slot Caulk Tube Holder,
		Package	60-TCL14S	19	Sliding Doors Security Screen			10 oz.
4317TL130	34	General Service Starter	00 102115	.,	Kit	CHS8	21	8-Slot Caulk Tube Holder,
431712130	34			10		CHISO	21	
		Package	60-TCS14S	19	Sliding Doors Security Screen			10 oz.
4317TL148	34	General Service Starter			Kit	CHL4	21	4-Slot Caulk Tube Holder,
		Package	60-TRLHDRD	19	Passenger Side Hinged &			29 oz.
4317TM130	34	General Service Starter		Rear D	Ooors Security Screen Kit	CHL7	21	7-Slot Caulk Tube Holder,
		Package	60-TRLRDR	19	Rear Doors Security Screen			29 oz.
4317TM148	34	Gen Svc. Pkg, 148" med roof			Kit	CH-1514DBL	16	2-Case Holder w/ Cases
4318TH148	35	Plumbing & HVAC Starter	60-TRLSDR	19	Passenger Side Sliding & Rear	CH-EP	16	3-Case Holder w/ Cases
		Package			Doors Security Screen Kit	CH1514SGL	16	Single Case Holder w/ Case
4318TH148X	35		60-TRMHRDR	19	Rear Doors Security Screen	CHPPC4S	16	4-Case Holder w/ Cases
4310111140	33	Plumbing & HVAC Starter	OU-TRIVIERDR	19	•			
		Package			Kit	CHPPC5SM	16	5-Case Holder w/ Cases
4318TL130	33	Plumbing & HVAC Starter	60-TRMHSDR	19	Passenger Side Sliding & Rear	CL1446R	14	Adjustable 3-Shelf Cabinet w/
		Package			Doors Security Screen Kit			Lock
4318TL148	33	Plumbing & HVAC Starter	70-1LR	22, 24	Conduit Kit w/ Round End	DC12	15	3-Drawer Unit
		Package			Caps	DC6	15	3-Drawer Unit
4318TM130	35	Plumbing & HVAC Starter	70-1NGLR	27	4" End Cap for PVC Conduit	DDPLDS	22	Driver Side Max-Drop
		Package	70-2LR	22, 24				ProLift Kit
4318TM148	35	Plumbing & HVAC Starter	, V ZLII	22, 27		DDPLPS	22	Passenger Side Max-Drop
1011111101 כד	33	=	70 3NCLD	27	Caps	DDLFL2	22	
424.0=====		Package	70-2NGLR	27	6" End Cap for PVC Conduit			ProLift Kit, Low Roof
4319TH148	34	Electrical & Gas Starter	80-1	25	Conduit Carrier	DDPLDSMH	22	Driver Side Max-Drop
		Package	80-1NGLR	27	10'6" Conduit Kit			ProLift Kit, Mid/High Roof

MODEL	PAGE	DESCRIPTION	MODEL	PAGE	DESCRIPTION			
DDPLPSMH	22	Passenger Side Max-Drop	KMB36	13	Key Machine Base	S1M1C1FSV	6, 7	Steel Partition Panel Kit
		ProLift Kit, Mid/High Roof	LK8FT148	25	Ceiling Ladder Holder	S1M1C1PM	6, 7	Steel Partition Panel Kit
DK26TC	10	Door Kit	LK8FT	25	Ceiling Ladder Holder	S1M2C2FSV	6, 7	Steel Partition Panel Kit w/
DK3010	10	Door Kit	MD506	13	Shelf and Drawer Module			Visibility
DK32TC	10	Door Kit	MD507	13	Shelf and Drawer Module	S1M2C2PM	6, 7	Steel Partition Panel Kit w/
DK4208	10	Door Kit w/ Open Back	MD508	13	Workbench Module			Visibility
DK4210	10	Door Kit w/ Open Back	MD509	13	Workbench Module	S1M2HC2FSV	6, 7	Partition, low roof
DK4810	10	Door Kit	MD608	13	Module, Workbench	S1M2HC2PM	6, 7	Steel Partition Panel Kit w/
DK532	12	Door Kit w/ Back Panel	P2TCFW14	9	Wire Partition			Visibility & Door Kit
DK544	12	Door Kit	P2TCS14	9	Steel Partition w/ Visibility	SA-10	18	Single Compartment Floor
DK550	12	Door Kit	PA10	8	File Holder			Drawer
DST21	21	Door Storage Tray	PA5-1	8	Partition Climate Control Kit	SA-20	18	Single Compartment Floor
DT21	21	Door Tray	PA5-2	8	Partition Climate Control Kit			Drawer
DTL21	21	Door Tray Lid	PA5-SPR	8	Partition Climate Control Kit	SA-40	18	Triple Compartment Floor
DTWL21	21	Door Tray w/ Latching Lid	PA7	8	Reflector Kit w/ Bracket			Drawer
DV12	10	Shelf Divider	PA8	8	Fire Extinguisher	SAJ-10	18	Single Compartment Floor
DV12AD	10	Shelf Divider	PA9	8	First Aid Tray			Drawer
DV14	10	Shelf Divider	PARFTH2-NW	7	Composite Partition	SAJ-20	18	Single Compartment Floor
DV14C8	10	14" Shelf Dividers	PARFTH2	7	Composite Partition w/			Drawer
DV19	18	Floor Drawer Divider			Visibility	SAJ-30	18	Double Compartment Floor
DV44L1	12	LoWer Shelf Divider	PARFTL2-NW	6	Composite Partition			Drawer
DV44L4	12	Lower Shelf Divider Kit	PARFTL2	6	Composite Partition w/	SAJ-40	18	Triple Compartment Floor
DV44U1	12	Top Shelf Divider			Visibility			Drawer
DV44U	12	Top Shelf Divider Kit	PARFTM2-NW	7	Composite Partition	SBIN060614	20	Snap In Bin
DV44U4	12	Top Shelf Divider Kit	PARFTM2	7	Composite Partition w/	SBIN120614	20	Snap In Bin
DV9	18	Floor Drawer Divider			Visibility	SBINDIV	20	Snap In Bin Divider
DVJ19	18	Floor Drawer Divider	PARTC-NW	8	Composite Partition	SDPLDS	22	Driver Side Standard-Drop
DVJ9	18	Floor Drawer Divider	PARTC	8	Composite Partition w/			ProLift Kit
FSFK2048	31	Folding Shelf Kit, 20 x 48		-	Visibility	SDPLPS	22	Passenger Side
FSFK2060	31	Folding Shelf Kit, 20 x 60	PDK1	8	Steel Partition Door Kit			Standard-Drop ProLift Kit
FSFMKFT	31	Shelf Mounting Kit	PLS61TL	22	Passenger Side Standard-	SPARFTH2	31	Sliding Partition,
FSFMKFTA	31	Shelf Mounting Kit Add-On	. 250 2		Drop ProLift Ladder Rack, LR	3.7	٥.	Transit High Roof
FSFPKMH	31	Upright Mounting Kit	PLS63TL	22	Dual Side Standard-Drop	SPARFTM2	31	Sliding Partition,
FSFPKMHA	31	Upright Mounting Kit	. 2505.2		ProLift Ladder Rack, LR	31711111112	٥.	Transit Mid Roof
13111441174	31	Add-On	PLS64TL	22	Passenger Side Standard-	STEPFTRD	21, 31	Rear Door Step
FTMBK4W	28	Mounting Brackets, 4-Pack	1 250 112		Drop, Driver Side Grip-Lock	STEPFTSD	21, 31	Side Door Step
FTMBK2W	28	Mounting Brackets, 2-Pack	PLM61TL	22	Passenger Side Max-Drop	STEPFT130	21	Side Door Step, Transit 130"
GHFT	31	Grab Handle	LIMOTTE	22	ProLift Ladder Rack, LR	STP12B	21	Touch-Up Paint
GL-FSVDS	24	Driver Side Grip-Lock Kit	PLS63TL	22	Dual Side Max-Drop ProLift	STP12G	21	Touch-Up Paint
GETSVDS	24	(PROFILE)	1 250512	22	Ladder Rack, LR	STP12W	21	Touch-Up Paint
GL-FSVPS	24	Passenger Side Grip-Lock Kit	PLS64TL	22	Passenger Side Standard-		8	4-Hook Bar
GE-13V13	24	(PROFILE)	1 130411	22	Drop, Driver Side Grip-Lock	TA1 TA19	14	Compressed Gas Tank
GL61TL	24	Single Grip-Lock Ladder Rack	PLM61FTMH	22	Passenger Side Max-Drop	INID	14	Cabinet
GLOTTL	24	(PROFILE)	FLINIOTFTINIFI	22	ProLift Ladder Rack, M/H	TA1WAD	27	4-Hook Bar w/ Adapter
GL63TL	24	Double Grip-Lock Ladder	PLM63FTMH	22	Dual Side Max-Drop ProLift	TA2	32 21	Hard Hat Holder
GLOSTE	24	Rack (PROFILE)	I LINIOSI TIVIIT	22	Ladder Rack, M/H	TCMBK4W	28	
HAD4459	11		DDCI	16	·			Mounting Brackets, 4-Pack
-	11	Hybrid 4-Shelf Unit 50" HAD Shelving	PPCL PPCS		Large Portable Parts Case Small Portable Parts Case	TCMBK2W	28	Mounting Brackets, 2-Pack Tech Desk Console
HAD5059	11			16		TDC6	17	
HD4459	11	4-Shelf Unit	PROFILE RACK	26,27	HD Utility Rack	TDC9	17	Tech Desk Console
HD5059	11	4-Shelf Unit	RK130FTM	10	Mounting Rail Kit	UH10	21	Utility Hook
HD-1632TL	12	16" 4-Shelf Unit	RK130FTS	10	Mounting Rail Kit	UH25	21	Utility Hook
HD-1640TL	12	16" 4-Shelf Unit	RK148FTHE	10	Mounting Rail Kit	UH50	21	Utility Hook
HD-1644TL	12	16" 4-Shelf Unit	RK148FTM	10	Mounting Rail Kit	VMA24F	21	Professional's Folding Vice
HD-1650TL	12	16" 4-Shelf Unit	RK148FTS	10	Mounting Rail Kit	\/AAAAAA	24	Mount
HD-1660TL	12	16" 4-Shelf Unit	RKA1	10	Rail Kit Adapter	VMA24F-WV	21	Professional's Folding Vice,
HD-1632HR	12	16" 4-Shelf Unit	RKA3	10	Rail Kit Adapter	\\\\\\\\\\\\\\\\\\\\\\\\\\\\\\\\\\\\\\		With Snap-On® Vice
HD-1640HR	12	16" 4-Shelf Unit	RKA4	10	Rail Kit Adapter	WKC1FDTH2	7	Steel Partition Mounting Kit
HD-1644HR	12	16" 4-Shelf Unit	RKA919	10	Drawer Riser Kit	WKC1FDTM2	7	Steel Partition Mounting Kit
HD-1650HR	12	16" 4-Shelf Unit	RKAWTR	10	Welded Tank Rack Rail	WKC1FDTS2	7	Steel Partition Mounting Kit
HD-1660HR	12	16" 4-Shelf Unit			Adapter	WRH5	19	5-Bar Spool Holder
ILR	25	Ladder Holder	RKDTC14	10	Mounting Rail Kit			
JD42FP	11	3-Shelf Unit	RKTC14	10	Mounting Rail Kit			
JD48FP	11	2-Shelf Unit	RRBFTRP-W	25	Rear Roller Bar			
JD52FP	11	3-Shelf Unit	RRKFT	24	Mounting Roof Rail Kit			
JD60FP	11	3-Shelf Unit			(PROFILE)			









QUALITY

- Our products are durable and reliable. Warranty claims are less than 1% of sales.
- Our warranty covers our products for three years or 36,000 miles.

INNOVATIVE PRODUCTS WITH FEATURES THAT MATTER

- Drawers that stay closed while in transit.
- ADseries truly adjustable shelving platform.
- Drop Down and Grip Lock ladder racks that load and unload the safe and right way.
- Interior ladder storage.
- Plug and Play accessories.
- Anti-slam drawer latches, and much more!

COMMITMENT

At Adrian Steel, we are committed to you beyond the upfit!

- A dedicated Customer Care Team at corporate headquarters.
- A network of highly qualified distributors to support you locally.
- Our commitment to provide the best cargo management solutions in North America.



EXPERIENCE

- Over One Million vans upfitted, and counting! It's a fact that an organized vehicle increases work flow efficiencies and reduces inventory damages.
- Recognized as a National Truck Equipment Association MVP.

SERVICE

- Adrian Steel Products can be purchased throughout North America at authorized Adrian Steel distributors.
- Adrian Steel Customer Service Representatives are available M-F, 8am 5pm EST at 1-800-677-2726.
- E-mail us at info@adriansteel.com with questions, comments and feedback.
- Visit AdrianSteel.com for the most up-to-date product information, distributor locator, product catalogs, videos and more.