

UPFIT GUIDE





HELPING MOBILE TECHNICIANS WORK MORE EFFECTIVELY BY PROVIDING ORGANIZED STORAGE SOLUTIONS

AT RANGER DESIGN, WE BELIEVE MORE IS POSSIBLE.

We believe work vehicles and the technicians that drive them can become more organized, more efficient, more productive and more profitable. At Ranger Design we're committed to bringing you the products and services that make that possible.

More means helping you choose the right work van for your application, as well as giving you engineering support and expert advice to help design the most efficient work space in your new vehicle.

More also means getting that new van outfitted and on the road faster, so you can start using it for the reason you bought it.

We're committed to bringing you more, because we believe more is possible.





















Large Distributor Network Across the Continent

Buy Ranger Design Quickship service is available through your local distributor. angerdesign.com/find-distributor

Lead Time Quickship orders placed with Ranger Design before 1PM EST, will ship from our factory in the next business day.



All products shown in this upfit guide are available on Quickship

HOW TO USE THE LAYOUT GUIDE

INSIDE ROOF HEIGHT

To determine the maximum shelf height that can be used in the van.

PARTITION DEPTH

This indicates the space taken up by our partition for this vehicle. Please note that this measurement is determined by the partition that encroaches the most. Some partitions may take up less space. Take note that this measurement may not necessarily be on the floor.

DOOR OPENING

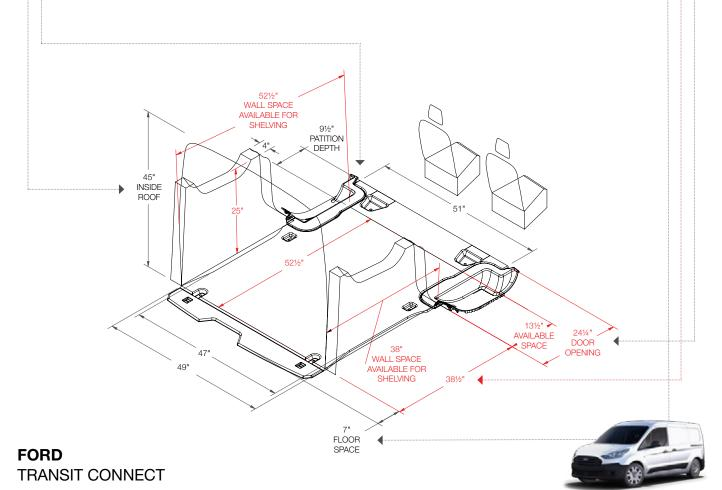
To determine where shelving will land in relation to the door opening. Use this measurement to determine the space available for drawer units.

DIMENSIONS IN RED

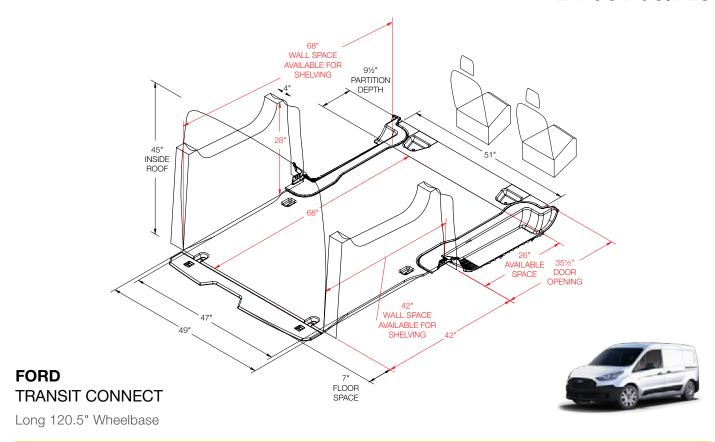
These dimensions indicate unique measurements for each wheelbase. Use red dimensions to determine the exact wheelbase of your van.

FLOOR SPACE

This area is usable floor space but due to curvature of the van there may not be the same available area at the roof. Please measure actual van for specific measurement at roof.



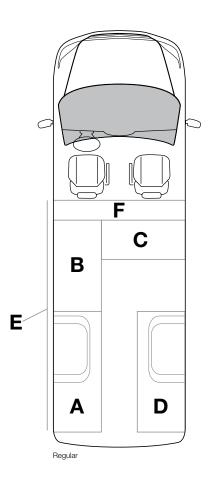
Short 105" Wheelbase Available in U.S. only



Storage zones




- A Driver Side Rear
- **B**-Driver Side Front
- C Partition and Slide Door
- **D**-Passenger Side
- E-Roof
- F-Partition




TCS-10
105" WHEELBASE
> Standard Roof



Qty	Part #	Description
1	6070	6" Hook, 3" opening, painted
1	C10-E	Contoured steel partition with perforated window
2	T4-RS36-3	Steel shelving unit for Transit Connect 14" D \times 36" W \times 41.5" H





TCL-10 120.5" WHEELBASE > Standard Roof



	Qty	Part #	Description
	1	6070	6" Hook, 3" opening, painted
	1	C10-E	Contoured steel partition with perforated window
_	1	T4-RS36-3	Steel shelving unit for Transit Connect 14" D \times 36" W \times 41.5" H
	1	T4-RS60-3	Steel shelving unit for Transit Connect 14" D \times 60" W \times 41.5" H





6070

6" Hook, 3" opening, painted

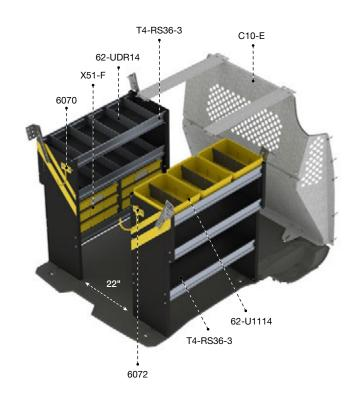


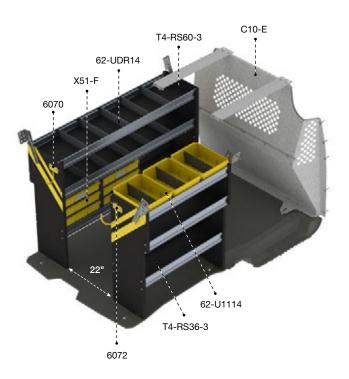
TCS-16 105" WHEELBASE



> Standard Roof

Qty	Part #	Description
1	6070	6" Hook, 3" opening, painted
1	6072	8" Swivel hook, 4" opening, painted
3	62-U1114	14" deep plastic bin
2	62-UDR14	Set of 5 dividers for a 14" Shelf
1	C10-E	Contoured steel partition with perforated window
2	T4-RS36-3	Steel Shelving Unit for Transit Connect 14" D \times " 36 W \times 41.5" H
2	X51-F	Compact 9-drawer unit





TCL-16 120.5" WHEELBASE



> Standard Roof

Qty	Part #	Description
1	6070	6" Hook, 3" opening, painted
1	6072	8" Swivel hook, 4" opening, painted
3	62-U1114	14" deep plastic bin
2	62-UDR14	Set of 5 dividers for a 14" Shelf
1	C10-E	Contoured steel partition with perforated window
1	T4-RS36-3	Steel Shelving Unit for Transit Connect 14" D \times " 36 W \times 41.5" H
1	T4-RS60-3	Steel Shelving Unit for Transit Connect 14" D \times 60" W \times 41.5" H
2	X51-F	Compact 9-drawer unit





TCL-16



6072

8" Swivel hook, 4" opening, painted



X50-B

2 Drawer cabinet



62-U1114

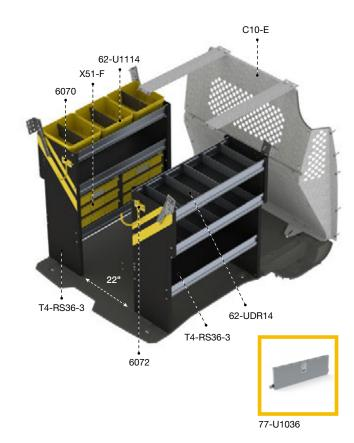
14" Deep plastic bin with a center divider

TCS-11 105" WHEELBASE



> Standard Roof

Qty	Part #	Description
1	6070	6" Hook, 3" opening, painted
1	6072	8" Swivel hook, 4" opening, painted
3	62-U1114	14" deep plastic bin
2	62-UDR14	Set of 5 dividers for a 14" Shelf
1	77-U1036	Adjustable shelving door unit - 33" W - for 36" & 72" shelves
1	C10-E	Contoured steel partition with perforated window
2	T4-RS36-3	Steel Shelving Unit for Transit Connect 14" D \times 36" W \times 41.5" H
2	X51-F	Compact 9-drawer unit



C10-E 62-U1114 X51-F 6070 62-UDR14 T4-RS36-3

77-U1036

TCL-11 120.5" WHEELBASE



> Standard Roof

Qty	Part #	Description
1	6070	6" Hook, 3" opening, painted
1	6072	8" Swivel hook, 4" opening, painted
5	62-U1114	14" deep plastic bin
2	62-UDR14	Set of 5 dividers for a 14" Shelf
1	77-U1036	Adjustable shelving door unit - 33" W - for 36" & 72" shelves
1	C10-E	Contoured steel partition with perforated window
1	T4-RS36-3	Steel Shelving Unit for Transit Connect 14" D \times 36" W \times 41.5" H
1	T4-RS60-3	Steel Shelving Unit for Transit Connect 14" D \times 60" W \times 41.5" H
2	X51-F	Compact 9-drawer unit





62-U1110, 62-U1112, 62-U1114

Plastic bins with a center divider Available in 10", 12" or 14" depths



62-U1212

2 Cross dividers for bin Fits all size bins



77-U1036

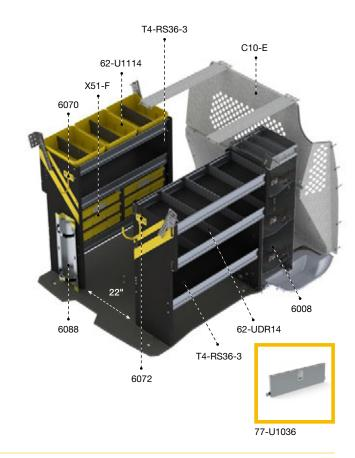
Adjustable shelving door unit 33" wide for a 36" or 72" shelf

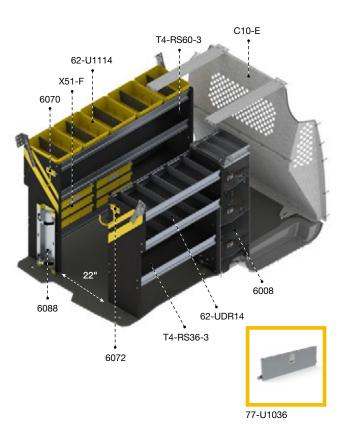
TCS-12 105" WHEELBASE



> Standard Roof

Qty	Part #	Description
1	6008	3 Tier refrigerant rack for large bottles
1	6070	6" Hook, 3" opening, painted
1	6072	8" Swivel hook, 4" opening, painted
1	6088	Large aluminum bottle holder, with two black nylon straps
3	62-U1114	14" Deep plastic bin
2	62-UDR14	Set of 5 dividers for a 14" shelf
1	77-U1036	Adjustable shelving door unit - 33" W - for 36" & 72" shelves
1	C10-E	Contoured steel partition with perforated window
2	T4-RS36-3	Steel shelving unit for Transit Connect 14" D \times 36" W \times 41.5" H
2	X51-F	Compact 9-drawer unit





TCL-12 120.5" WHEELBASE



> Standard Roof

Qty	Part #	Description
1	6008	3 Tier refrigerant rack for large bottles
1	6070	6" Hook, 3" opening, painted
1	6072	8" Swivel hook, 4" opening, painted
1	6088	Large aluminum bottle holder, with two black nylon straps
5	62-U1114	14" Deep plastic bin
2	62-UDR14	Set of 5 dividers for a 14" shelf
1	77-U1036	Adjustable shelving door unit - 33" W - for 36" & 72" shelves
1	C10-E	Contoured steel partition with perforated window
1	T4-RS36-3	Steel shelving unit for Transit Connect 14" D \times 36" W \times 41.5" H
1	T4-RS60-3	Steel Shelving Unit for Transit Connect 14" D \times 60" W \times 41.5" H
2	X51-F	Compact 9-drawer unit





TCL-12



62-UDR10, 62-UDR12, 62-UDR14

Set of 5 dividers for a 10", 12" or 14" shelf



62-UDH14

Set of 5 high dividers for a 14" shelf



6088

Large aluminum bottle holder, with two black nylon straps



6008

3 Tier refrigerant rack for large bottles

TCS-19
105" WHEELBASE

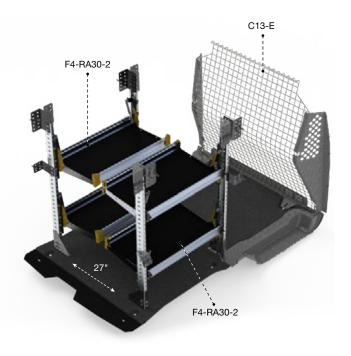


> Standard Roof

Qty	Part #	Description
1	5032-1	Axess tray with 1 shelf and 1 drawer, 38" D \times 45" W \times 30" H
1	C13-E	Wire mesh partition

Install kit # 6472 can be purchased separately.





TCL-19 120.5" WHEELBASE > Standard Roof



Qty	Part #	Description
1	C13-E	Wire mesh partition
2	F4-RA30-2	Fold-away unit, 2 levels, 22" D × 30" W × 47" H





TCL-19

YOUR PERSONAL SPACE

Our fold-away shelves are designed to give you the ultimate in cargo flexibility

- Flexible
- Easy to use
- > Tough





THE BENEFITS OF

ALUMINUM

Weight saving equipment reduces total cost of ownership



Optimize fuel economy by decreasing overall van mass



Reduce vehicule maintenance and repairs caused by weight overload



Increase payload without sacrificing quality – it's a benefit offered only by aluminum

Did you know that for every 100 lbs reduction, you increase fuel economy by 1%? www.fueleconomy.gov






TCS-27 105" WHEELBASE




> Standard Roof

Qty	Part #	Description
1	3320-TC	Max View countoured safety partition
2	62-U5070	Partskeeper carry case with holder
1	6070	6" Hook, 3" opening, painted
3	62-U1112	12" Deep plastic bin
6	62-U1114	14" Deep plastic bin
1	62-UDR12	Set of 5 dividers for a 12" shelf
1	62-UDR14	Set of 5 dividers for a 14" shelf
1	77-U1036	Adjustable shelving door unit - 33" W - for 36" & 72" shelves
2	T4-RA36-3	Aluminum shelving unit for Transit Connect 14" D \times 36" W \times 41.5" H



77-U1036



TCL-27 120.5" WHEELBASE



> Standard Roof

Qty	Part #	Description
1	3320-TC	Max View countoured safety partition
1	5011	Partslider 36" D
1	5021	Tool drawer 36" D × 14" W × 16" H
1	5051	Top edge
2	62-U5070	Partskeeper carry case with holder
1	6070	6" Hook, 3" opening, painted
3	62-U1114	14" Deep plastic bin
1	62-UDR12	Set of 5 dividers for a 12" shelf
1	62-UDR14	Set of 5 dividers for a 14" shelf
1	77-U1036	Adjustable shelving door unit - 33" W - for 36" & 72" shelves
1	T4-RA36-3	Aluminum shelving unit for Transit Connect 14" D \times 36" W \times 41.5" H
1	T4-RA60-3	Aluminum shelving unit for Transit Connect 14" D × 60" W × 41.5" H

IT'S MORE THAN A FLOOR!

With incorporated mounting tracks for easy install for most Ranger Design products.





Ford Transit Connect floor Short wheelbase



6540-FCL

Ford Transit Connect floor Long wheelbase



DRAWERS

Increase storage and organization with Ranger Design's line of drawer units



5051

Top Edge for drawers



5021

Tool Drawer 36"D x 14"W x 16"H



5011

18

Partslider Organizer 36"D x12"W x 6"H



5026

Jumbo tool drawer 36"D x 16"W x 19"H







STORAGE UNITS

STORAGE UNITS

Ergonomic storage solutions for the cargo space in your vehicle.



62-U5079 Partskeeper carry case





62-U5070 Partskeeper carry case with holder, universal



62-U5074

Partskeeper floor mount cabinet with 4 carry cases



C2-PA18-4 Aluminum Partskeeper

cabinet with 4 carry cases



C4-PA18-8 Aluminum Partskeeper cabinet with 8 carry cases

(drawer cabinet not included)



Partskeeper cabinet with 8 carry cases



Locker with top shelf, universal (Comes with 2 hooks)





top, one end panel

(Drawer cabinet not included)



Workbench, aluminum with hardwood top, 1 shelf tray, Universal

ACCESSORIES

Choose the finishing details to tailor the upfit to your specific needs.



CARGO HOLDERS

Increase organization by giving a specific spot to store your equipment. Instead of being loose on the floor, your reels, cans etc. can be secured within easy reach from the door.



6010Two level adjustable bottle holder



6057 Can holder



6068Hard hat holder, painted wire



7124Reel holder with two 5/8" diameter rods

STORAGE HOOKS

Keep frequently used items such as hats, vests and extension cords hanging within easy reach while on the road.



6070

6" Hook, 3" opening, painted



6073

Large aluminum movable hook, 6.5" opening

ACCESSORIES

FLETTNER VENT

Guard yourself against any smells or vapors that may build up in the cargo area. The Flettner vent is a simple way to stay healthy while on the job.



6050 Flettner vent, rotary design

SEAT COVERS

Keep your cab looking just like new with tight custom fit seat covers. The water & stain resistant fabric keeps your seats looking clean and increases resale value.



6256Seat covers

LED LIGHTING

Keeps the cargo space bright, making visibility easy, no matter what time of day or night. Eliminate any chance of injury when searching through your tools in the dark.



Universal LED light kit for trucks and vans (12V DC / 1200 Lm / 10W)

GRAB HANDLE

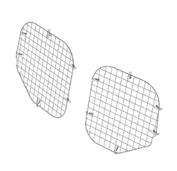
It is always useful to have something to hold onto when climbing into your van. Grab handles can also be used to tie down extra cargo during transport.



6093-27Large grab handle

WINDOW GRILLS

Protect your van against theft and prevent damage to the van during loading or unloading, with Ranger Design's window grills.



6124Set of 2 rear window grills

STAY SAFE WITH RANGER DESIGN'S COMMERCIAL VEHICLE ACCESSORIES

LADDER RACKS





Aluminum			
	6 → 5	(<u></u>	Ħ
1506-TC	120"	Standard	_



Cargo rack

Aluminum			
	€	€ ->	Ħ
1605-TC	105", 120"	Standard	_



Cargo rack - 3 bar

Aluminum			
	6	€	Ħ
1605-TC3	105", 120"	Standard	_



Combination Rack - 2 bar

Aluminum			
	€	€ ->	Ħ
1625-TC	105", 120"	Standard	24 ft



Double clamp ladder rack

Aluminum			
	~ →	€ ±>	Ħ
1630-TC	105", 120"	Standard	24 ft




Extended Clamp Rack - 3 bar

Aluminum			
	€	€ ±>	Ħ
1630-TCX	105", 120"	Standard	28 ft

LADDER RACKS

Models may vary to those shown. Please visit our website for all images.

Turn-Key Fleet Services



A Leader in Fleet Upfitting in North America

Our Proven Process to Deliver a Better Experience for Fleets:

1. Analysis

- > Cargo Needs Analysis
- > Custom 3D CAD Layouts
- Hands-on Equipment Demo

2. Testing

- > Test Fitting
- > Pilot Build and Review
- Package optimization based on technician feedback

3. Delivery

- Delivery, production, installation planning and scheduling
- > Vehicle Status Tracking

4. Service

- Dedicated Fleet Account Management Team
- Ranger Design
 Distributor Service
 Support Network
- >Live Customer Service

Ship Through or Local Installation Across the continent for all Types of Cargo Vans





CUSTOMER SERVICE

cs@rangerdesign.com 1-800-565-5321

rangerdesign.com

