

UPFIT GUIDE





HELPING MOBILE TECHNICIANS WORK MORE EFFECTIVELY BY PROVIDING ORGANIZED STORAGE SOLUTIONS

AT RANGER DESIGN, WE BELIEVE MORE IS POSSIBLE.

We believe work vehicles and the technicians that drive them can become more organized, more efficient, more productive and more profitable. At Ranger Design we're committed to bringing you the products and services that make that possible.

More means helping you choose the right work van for your application, as well as giving you engineering support and expert advice to help design the most efficient work space in your new vehicle.

More also means getting that new van outfitted and on the road faster, so you can start using it for the reason you bought it.

We're committed to bringing you more, because we believe more is possible.





















Large Distributor Network Across the Continent

Buy Ranger Design Quickship service is available through your local distributor. rangerdesign.com/find-distributor

Lead Time Quickship orders placed with Ranger Design before 1PM EST, will ship from our factory in the next business day.



All products shown in this upfit guide are available on Quickship

HOW TO USE THE LAYOUT GUIDE

INSIDE ROOF HEIGHT

To determine the maximum shelf height that can be used in the van.

PARTITION DEPTH

This indicates the space taken up by our partition for this vehicle. Please note that this measurement is determined by the partition that encroaches the most. Some partitions may take up less space. Take note that this measurement may not necessarily be on the floor.

DOOR OPENING

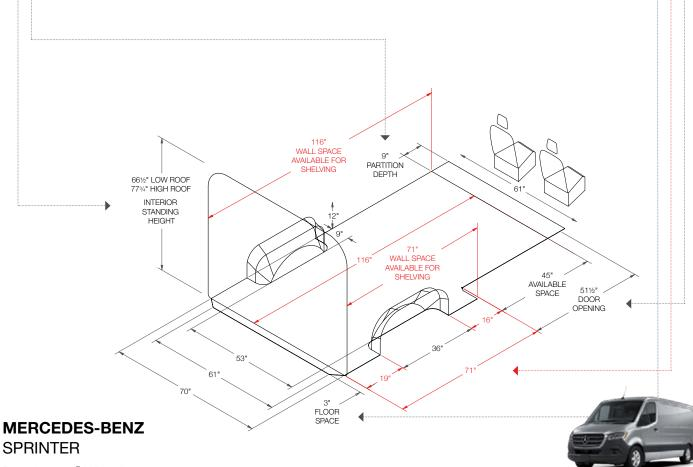
To determine where shelving will land in relation to the door opening. Use this measurement to determine the space available for drawer units.

DIMENSIONS IN RED

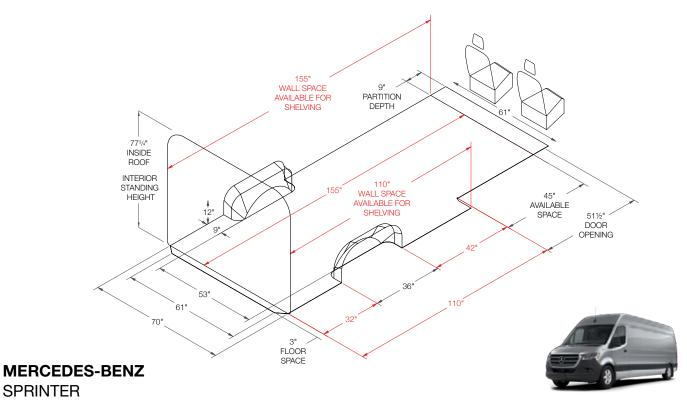
These dimensions indicate unique measurements for each wheelbase. Use red dimensions to determine the exact wheelbase of your van.

FLOOR SPACE

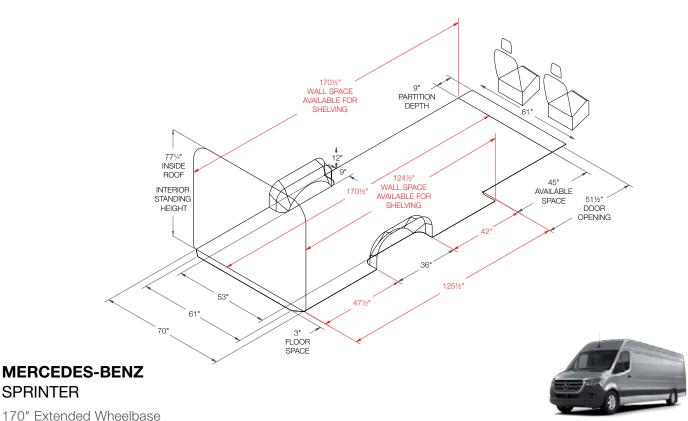
This area is usable floor space but due to curvature of the van there may not be the same available area at the roof. Please measure actual van for specific measurement at roof.



Regular 144" Wheelbase



Long 170" Wheelbase



170" Extended Wheelbase

DHS-10 144" WHEELBASE




> High Roof

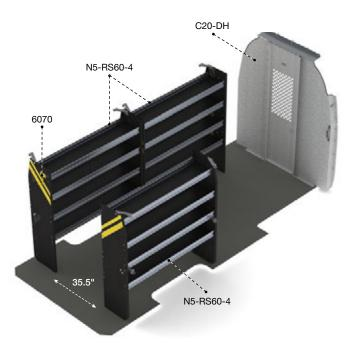
Qty	Part #	Description
1	6070	6" Hook, 3" opening, painted
1	C20-DH	Straight partition with perforated window, no access
1	N5-RS60-4	Steel shelving unit for high roof van, 14" D \times 60" W \times 62" H
1	N5-RS96-4	Steel shelving unit for high roof van, 14" D \times 96" W \times 62" H



DLS-10 Package* is identical to DHS-10 Package with the exception of the partition which changes to C20-DL.

*For Low Roof 144" wheelbase





DHL-10170" OR 170" EXTENDED WHEELBASE

Qty	Part #	Description
1	6070	6" Hook, 3" opening, painted
1	C20-DH	Straight partition with perforated window, no access
3	N5-RS60-4	Steel shelving unit for high roof van, 14" D \times 60" W \times 62" H







VISIT OUR WEBSITE FOR OUR FULL-LINE OF PARTITIONS

DHS-10



6070

6" Hook, 3" opening, painted



DHS-16 144" WHEELBASE





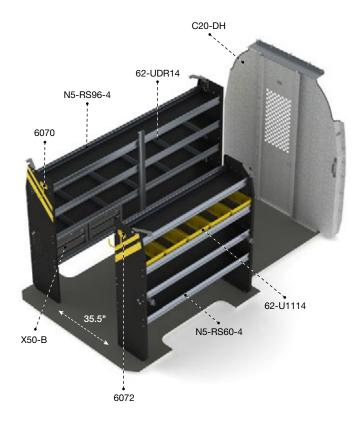
> High Roof

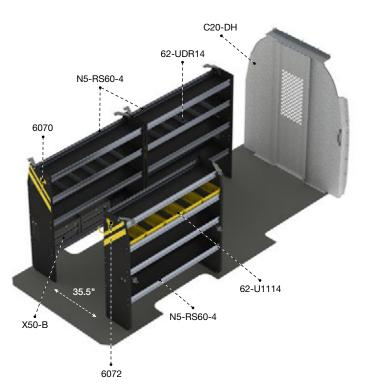
Qty	Part #	Description
1	6070	6" Hook, 3" opening, painted
1	6072	8" Swivel hook, 4" opening, painted
5	62-U1114	14" Deep plastic bin
2	62-UDR14	Set of 5 dividers for a 14" shelf
1	C20-DH	Straight partition with perforated window, no access
1	N5-RS60-4	Steel shelving unit for high roof van, 14" D \times 60" W \times 62" H
1	N5-RS96-4	Steel shelving unit for high roof van, 14" D \times 96" W \times 62" H
2	X50-B	Compact 2-drawer unit



DLS-16 Package* is identical to DHS-16 Package with the exception of the partition which changes to C20-DL.

*For Low Roof 144" wheelbase





DHL-16

170" OR 170" EXTENDED WHEELBASE

Qty	Part #	Description
1	6070	6" Hook, 3" opening, painted
1	6072	8" Swivel hook, 4" opening, painted
5	62-U1114	14" Deep plastic bin
2	62-UDR14	Set of 5 dividers for a 14" shelf
1	C20-DH	Straight partition with perforated window, no access
3	N5-RS60-4	Steel shelving unit for high roof van, 14" D \times 60" W \times 62" H
2	X50-B	Compact 2-drawer unit









6072

8" Swivel hook, 4" opening, painted



X50-B

2 Drawer cabinet



62-U1114

14" Deep plastic bin with a center divider

DHS-11 144" WHEELBASE



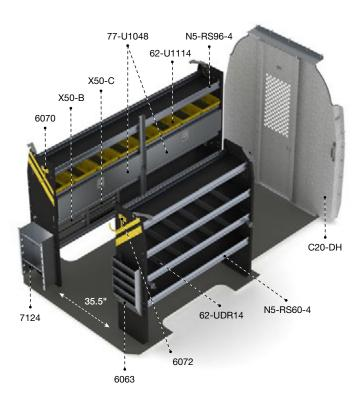
> High Roof

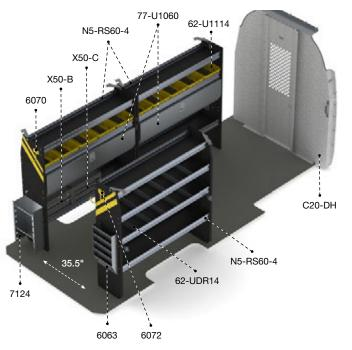
Qty	Part #	Description
1	6063	Paper holder, extra deep, 5 slots
1	6070	6" Hook, 3" opening, painted
1	6072	8" Swivel hook, 4" opening, painted
8	62-U1114	14" Deep plastic bin
2	62-UDR14	Set of 5 dividers for a 14" shelf
1	7124	Reel holder with two 5/8" diameter rods
2	77-U1048	Adjustable shelving door unit - 45" W - for 48" & 96" shelves
1	C20-DH	Straight partition with perforated window, no access
1	N5-RS60-4	Steel shelving unit for high roof van, 14" D \times 60" W \times 62" H
1	N5-RS96-4	Steel shelving unit for high roof van, 14" D × 96" W × 62" H
1	X50-B	Compact 2-drawer unit
1	X50-C	Compact 3-drawer unit



DLS-11 Package* is identical to DHS-11 Package with the exception of the partition which changes to C20-DL.

*For Low Roof 144" wheelbase





DHL-11

170" OR 170" EXTENDED WHEELBASE

Qty	Part #	Description
1	6063	Paper holder, extra deep, 5 slots
1	6070	6" Hook, 3" opening, painted
1	6072	8" Swivel hook, 4" opening, painted
10	62-U1114	14" Deep plastic bin
2	62-UDR14	Set of 5 dividers for a 14" shelf
1	7124	Reel holder with two 5/8" diameter rods
2	77-U1060	Adjustable shelving door unit - 57" W - for 60" shelves
1	C20-DH	Straight partition with perforated window, no access
3	N5-RS60-4	Steel shelving unit for high roof van, 14" D \times 60" W \times 62" H
1	X50-B	Compact 2-drawer unit
1	X50-C	Compact 3-drawer unit



ELECTRICAL

ELECTRICAL





VISIT OUR WEBSITE FOR OUR FULL-LINE OF PARTITIONS

DHS-11



62-U1110, 62-U1112, 62-U1114

Plastic bins with a center divider Available in 10", 12" or 14" depths



62-U1212

2 Cross dividers for bin Fits all size bins



77-U1042

Adjustable shelving door unit 39" wide for a 84" shelf

DHS-12 144" WHEELBASE



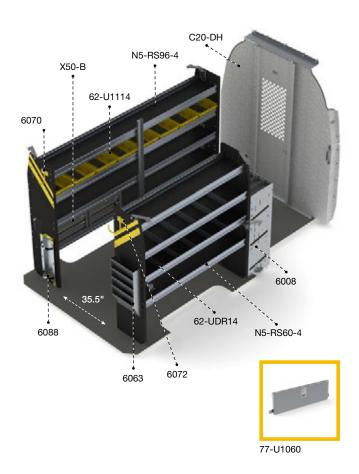
> High Roof

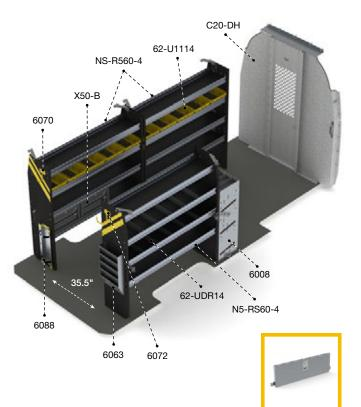
Qty	Part #	Description
1	6008	3 Tier refrigerant rack for large bottles
1	6063	Paper holder, extra deep, 5 slots
1	6070	6" Hook, 3" opening, painted
1	6072	8" Swivel hook, 4" opening, painted
1	6088	Large aluminum bottle holder, with two black nylon straps
8	62-U1114	14" Deep plastic bin
2	62-UDR14	Set of 5 dividers for a 14" shelf
1	77-U1060	Adjustable shelving door unit - 57" W - for 60" shelves
1	C20-DH	Straight partition with perforated window, no access
1	N5-RS60-4	Steel shelving unit for high roof van, 14" D \times 60" W \times 62" H
1	N5-RS96-4	Steel shelving unit for high roof van, 14" D \times 96" W \times 62" H
2	X50-B	Compact 2-drawer unit



DLS-12 Package* is identical to DHS-12 Package with the exception of the partition which changes to C20-DL.

*For Low Roof 144" wheelbase





77-U1060

DHL-12

170" OR 170" EXTENDED WHEELBASE

Qty	Part #	Description
1	6008	3 Tier refrigerant rack for large bottles
1	6063	Paper holder, extra deep, 5 slots
1	6070	6" Hook, 3" opening, painted
1	6072	8" Swivel hook, 4" opening, painted
1	6088	Large aluminum bottle holder, with two black nylon straps
10	62-U1114	14" Deep plastic bin
2	62-UDR14	Set of 5 dividers for a 14" shelf
1	77-U1060	Adjustable shelving door unit - 57" W - for 60" shelves
1	C20-DH	Straight partition with perforated window, no access
3	N5-RS60-4	Steel shelving unit for high roof van, 14" D \times 60" W \times 62" H
2	X50-B	Compact 2-drawer unit











Set of 5 dividers for a 14" shelf



62-UDH14

Set of 5 high dividers for a 14" shelf



6088

Large aluminum bottle holder, with two black nylon straps



6013-3

3 Tier steel refrigerant rack for large bottles

DHS-19 144" WHEELBASE High Roof

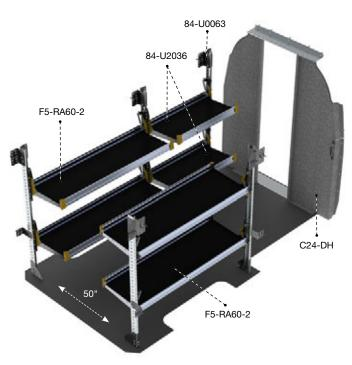


Qty	Part #	Description
1	84-U0063	Post assembly for fold-away shelving, 63"
2	84-U2036	Fold-away shelf tray, 20" D \times 36" W
1	C24-DH	Straight walk through steel partition
2	F5-RA60-2	Fold-away unit, 2 levels, 25" D × 60" W × 63" H



DLS-19 Package* is identical to DHS-19 Package with the exception of the partition which changes to C24-DL.

*For Low Roof 144" wheelbase



84-U2060 F5-RA60-2 C24-DH

DHL-19

170" OR 170" EXTENDED WHEELBASE

Qty	Part #	Description
1	C24-DH	Straight walk through steel partition
1	F5-RA60-2	Fold-away unit, 2 levels, 60" W × 63" H
1	84-U0063	Post assembly for fold-away shelving, 63"
2	84-U2060	Fold-away shelf tray, 20" D × 60" W
1	F5-RA72-2	Fold-away unit, 2 levels, 72" W × 63" H







DHS-19

YOUR PERSONAL FLEX SPACE

Our fold-away shelves are designed to give you the ultimate in cargo flexibility

- Flexible
- > Easy to use
- > Tough



THE BENEFITS OF ALUMINUM

Weight saving equipment reduces total cost of ownership



Optimize fuel economy by decreasing overall van mass



Reduce vehicule maintenance and repairs caused by weight overload



Increase payload without sacrificing quality – it's a benefit offered only by aluminum

Did you know that for every 100 lbs reduction, you increase fuel economy by 1%? www.fueleconomy.gov

Ranger Design is the leader for aluminum upfits in North America



DHS-27 144" WHEELBASE



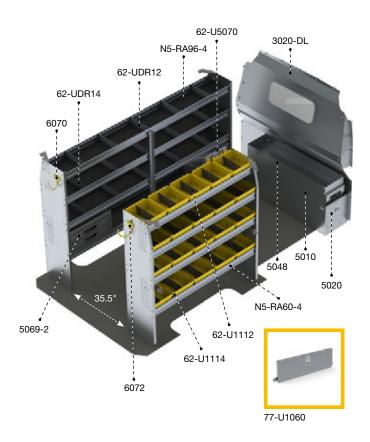
> High Roof

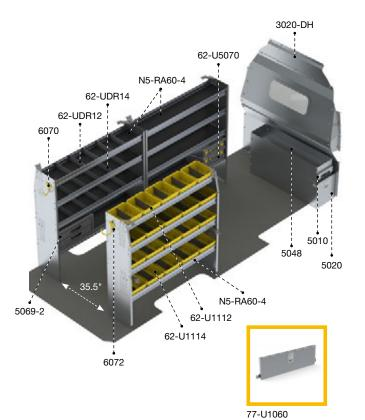
Qty	Part #	Description
1	3020-DL	Countoured safety partition with glass window
1	5010	Partslider drawer
1	5020	Tool drawer 48" D × 14" W × 16" H
1	5048	Top edge
1	5069-2	2 Drawer cabinet
2	62-U5070	Partskeeper carry case with holder
1	6070	6" Hook, 3" opening, painted
1	6072	8" Swivel hook, 4" opening, painted
5	62-U1112	12" Deep plastic bin
15	62-U1114	14" Deep plastic bin
1	62-UDR12	Set of 5 dividers for a 12" shelf
2	62-UDR14	Set of 5 dividers for a 14" shelf
1	77-U1060	Adjustable shelving door unit - 57" W - for 60" shelves
1	N5-RA60-4	Aluminum shelving unit high roof van, 60", 14" D \times 60" W \times 62" H
1	N5-RA96-4	Aluminum shelving unit high roof van, 96", 14" D \times 96" W \times 62" H



DLS-27 Package* is identical to DHS-27 Package with the exception of the partition which changes to 3020-DL.

*For Low Roof 144" wheelbase






DHL-27

170" OR 170" EXTENDED WHEELBASE

Qty	Part #	Description
1	3020-DH	Countoured safety partition with glass window
1	5010	Partslider 48" D
1	5020	Tool drawer 48" D × 14" W × 16" H
1	5048	Top edge
1	5069-2	2 Drawer cabinet
2	62-U5070	Partskeeper carry case with holder
1	6070	6" Hook, 3" opening, painted
1	6072	8" Swivel hook, 4" opening, painted
5	62-U1112	12" Deep plastic bin
15	62-U1114	14" Deep plastic bin
1	62-UDR12	Set of 5 dividers for a 12" shelf
2	62-UDR14	Set of 5 dividers for a 14" shelf
1	77-U1060	Adjustable shelving door unit - 57" W - for 60" shelves
3	N5-RA60-4	Aluminum shelving unit high roof van, 60", 14"D × 60" W × 62"H



With incorporated mounting tracks for easy install for most Ranger Design products.



6540-DRMercedes Sprinter floor for 144" wheelbase



DRAWERS

Increase storage and organization with Ranger Design's line of drawer units



5048

FLOORS & DRAWERS

Top Edge for drawers



5010

Partslider Organizer 48"D x12"W x 6"H



5020

Tool Drawer 48"D x 14"W x 16"H



5025

Jumbo tool drawer 38"D x 16"W x 19"H





STORAGE UNITS

STORAGE UNITS

Ergonomic storage solutions for the cargo space in your vehicle.



62-U5079Partskeeper carry case



CAN BE INSTALLED EITHER WAY



62-U5070Partskeeper carry case with holder, universal



62-U5074Partskeeper floor mount cabinet with 4 carry cases



C2-PA18-4
Aluminum Partskeeper cabinet with 4 carry cases



C4-PA18-8
Aluminum Partskeeper cabinet with 8 carry cases



C5-PA18-8
Aluminum Partskeeper cabinet with 8 carry cases & 2 shelves



Steel Partskeeper cabinet with 8 carry cases



Steel Partskeeper cabinet with 8 carry cases & 2 shelves



Locker with top shelf, 16" D × 16" W × 63" H



Workbench, with hardwood top, one end panel, Universal (drawer cabinet not included)



S3-WA48-1Workbench, aluminum with hardwood top, 1 shelf tray, Universal

ACCESSORIES

Choose the finishing details to tailor the upfit to your specific needs.



CARGO HOLDERS

Increase organization by giving a specific spot to store your equipment. Instead of being loose on the floor, your reels, cans etc. can be secured within easy reach from the door.



6010Two level adjustable bottle holder



6057Can holder



6068
Hard hat holder, painted wire



7124Reel holder with two 5/8" diameter rods

STORAGE HOOKS

Keep frequently used items such as hats, vests and extension cords hanging within easy reach while on the road.



6070

6" Hook, 3" opening, painted



6073

Large aluminum movable hook, 6.5" opening

ACCESSORIES

MAX STEP

Climbing in and out of your van several times a day can put a strain on your legs and back. The Max Step steps give tradesmen quick and easy access to their cargo space.



6550-DS Max Step

SEAT COVERS

Keep your cab looking just like new with tight custom fit seat covers. The water & stain resistant fabric keeps your seats looking clean and increases resale value.



6257-19 (SPRINTER 2019)

Seat covers

LED LIGHTING

Keeps the cargo space bright, making visibility easy, no matter what time of day or night. Eliminate any chance of injury when searching through your tools in the dark.



Universal LED light kit for trucks and vans (12V DC / 1200 Lm / 10W)

GRAB HANDLE

It is always useful to have something to hold onto when climbing into your van. Grab handles can also be used to tie down extra cargo during transport.



6093-27Large grab handle

WINDOW GRILLS

Protect your van against theft and prevent damage to the van during loading or unloading, with Ranger Design's window grills.



6107-19Set of 2 rear window grills



6117 Window grill, passenger side sliding door



LADDER RACKS



Cargo + rack

Aluminum			
	€	<u>(</u> ->	Ħ
1506-DS	144"	Standard	_
1506-DH	170", 170" Ext.	High	_



Cargo rack

Aluminum			
	~	€ ±>	Ħ
1605-DH	144", 170", 170" Ext.	Standard, High	_
1605-DH3 – 3 Bar	144", 170", 170" Ext.	Standard, High	_



Combination Rack - 2 bar

Aluminum			
	€	€ -5	Ħ
1625-DH	144", 170", 170" Ext.	Standard, High	32 ft



Double Clamp Rack

Aluminum			
	~	€	Ħ
1630-DH	144", 170", 170" Ext.	Standard, High	32 ft
1630-DH3 – 3 Bar	144", 170", 170" Ext.	Standard, High	32 ft



Max Rack 2.0

Aluminum			
	€		Ħ
1870-DH – Single	144", 170", 170" Ext.	Standard, high	32 ft
1880-DH – Double	144", 170", 170" Ext.	Standard, high	32 ft



Access Stow

Aluminum			
	₩	€ ±>	Ħ
1920-DH – Single	144", 170", 170" Ext.	Standard, High	32 ft
1930-DH – Double	144", 170", 170" Ext.	Standard, High	32 ft

VISIT OUR WEBSITE FOR OUR FULL-LINE OF LADDER RACKS

Models may vary to those shown. Please visit our website for all images.

fleet@rangerdesign.com

Turn-Key Fleet Services



A Leader in Fleet Upfitting in North America

Our Proven Process to Deliver a Better Experience for Fleets:

1. Analysis

- > Cargo Needs Analysis
- > Custom 3D CAD Layouts
- Hands-on Equipment Demo

2. Testing

- > Test Fitting
- > Pilot Build and Review
- Package optimization based on technician feedback

3. Delivery

- Delivery, production, installation planning and scheduling
- > Vehicle Status Tracking

4. Service

- Dedicated Fleet Account Management Team
- Ranger Design
 Distributor Service
 Support Network
- >Live Customer Service

Ship Through or Local Installation Across the continent for all Types of Cargo Vans





CUSTOMER SERVICE

cs@rangerdesign.com 1-800-565-5321

rangerdesign.com

